

ANNUAL FINANCIAL REPORT

For the year ended 31 December 2022



CONTENTS OF ANNUAL FINANCIAL REPORT

STATEMENTS OF MEMBERS OF THE BOARD OF DIRECTORS	3
ANNUAL REPORT OF THE BOARD OF DIRECTORS	4
INDEPENDENT AUDITOR'S REPORT	32
ANNUAL CONSOLIDATED FINANCIAL STATEMENTS	37



STATEMENTS OF MEMBERS OF THE BOARD OF DIRECTORS

The following statements are given by the following Members of the Board of Directors of the Company:

- 1. Anastasia Verra, Chairman of the BoD
- 2. Epameinondas Paschalidis, CEO

The undersigned, in our above-mentioned capacity, as specifically appointed by the Board of Directors of the societe anonyme company under the name "Neurosoft Software Production Societe Anonyme" (hereinafter referred to as the "Company" or as "Neurosoft"), we state, and we assert that to the best of our knowledge:

- (a) The annual financial statements (Consolidated and Separate) of the company under the name "Neurosoft Software Production Societe Anonyme" for the year from 1 January 2022 to 31 December 2022, which have been prepared in accordance with the applicable International Financial Reporting Standards, as adopted by the European Union, provide a true and fair view of the assets and liabilities, the owners' equity and the results of the Company and the Group; and
- (b) The enclosed annual Report of the Board of Directors of the Company provides a true and fair view of the evolution, performance and the financial position of the Company and the Group, including a description of the main risks and uncertainties they face and relevant information.

Iraklio, 11 April 2023

Anastasia Verra Epameinondas Paschalidis

Chairman of the BOD CEO of the Company



ANNUAL REPORT OF THE BOARD OF DIRECTORS of «Neurosoft S.A.»

On the Consolidated and Separate Financial Statements for the financial year from 1 January 2022 to 31 December 2022

This Annual Report of the Board of Directors (hereinafter referred for brevity as the "Report"), refers to the fiscal year 2022 (01.01.2022-31.12.2022). It has been prepared in accordance with the provisions of Articles 150-154 of Law 4548/2018 and article 4 of Law 3556/2007 and contains in a concise but meaningful, substantive and comprehensive manner all relevant information required by law to provide substantial and detailed information about the activity, during this period, of the company under the name «NEUROSOFT SOFTWARE PRODUCTION SOCIETE ANONYME» (hereafter referred to as the "Company" or «NEUROSOFT») and the NEUROSOFT Group of companies (hereinafter referred to as the "Group"), which apart from the Company include the following affiliated companies:

- (a) «Neurosoft Cyprus Ltd.», headquartered in Cyprus, in which the Company holds a stake of 100% of its share capital;
- (b) «Neurosoft Romania Srl headquartered in Romania, in which the Company holds a stake of 95% indirectly through its subsidiary Neurosoft Cyprus Ltd and in which Mr. Paschalidis holds the remaining 5%;

The sections of this Report and the contents thereof, are as follows:

SECTION A

Significant events that occurred during the year 2022

The significant events that occurred during the year 2022 (01.01.2022-31.12.2022), as well as any impact on the annual financial statements are summarized as follows:

1. Post - Covid Era

The highly improved performance observed in 2022, in terms of Revenue and Profit before interest, tax, depreciation and amortization (EBITDA) is attributed to the lifting of the restrictive measures against the coronavirus (COVID-19), the normalization of the retail business and the increased demand in solutions and services that promote the digital transformation. The technological and operational excellence of the Group in its field of expertise allowed Neurosoft Group to pivot fast and to respond to the crisis and laid already the groundwork for FY 2023.

2. OPAP ARENA Project

In January 2022 the Group has been awarded with a contract for the supply, installation, commissioning and maintenance of main operational EMC systems of the OPAP Arena Football Stadium. The contract value was approximately € 3 million and the Group was pleased to be part of the most emblematic construction sports project of the last decade. The new stadium was delivered in September 2022 and the project was fully completed during FY 2022.

Annual Report of the Board of Directors for the year from January 1, 2022 to December 31, 2022 (Amounts in Euro, unless stated otherwise)



3. Enterprise Link Projects

The clientele basis of Enterprise Link ("EL", the Business Connectivity Service based on the SD-WAN paradigm that assists enterprises in their Digital Transformation journey) significantly increased throughout this year. The managed customer devices doubled, reaching 3.500 unique devices in total. The EL organic business growth facilitated Group's strategic business plan for the managed services and conduced critically to a revenue boost.

4. Increased cyber security incidents

The ever-evolving cyber threat landscape creates new and unexpected challenges for everyone, from ransomware and DDoS attacks to cybercriminals buying attack kits on the dark web. Neurosoft stayed on top of the latest cyber threats means by establishing a solid security foundation based on commonly advocated security practices. The introduction of new services in the areas of Vulnerability Management and Security Architecture, the re-design of the vCISO service and the investments in managed service automation tools lead to increased levels of revenues and profitability.

5. ID project

On 20 December 2019, the Greek Government had issued an RFP for the procurement, delivery and operation of an integrated online system for the issuance of secured documents (ID, Passport, driving license and Resident Permit). On 2 September 2020 Neurosoft participated in a consortium with the multinational Group Idemia and submitted its offer in the € 515 million tender following a demanding process.

On 2 September 2022, the Ministry of Citizen Protection, announced the cancelation of the bidding process because of a significant descoping that results to a € 56.5 million reduction in benefit of the Greek State. A new tender is expected to be issued soon.

6. Offering Development

Neurosoft during 2022 performed an operational restructuring of its offering pillars and developed essential strategies to achieve business and operational improvements and efficiencies. The former System Engineering vertical was segmented into "Field Services Operations" and "Infrastructure & Cloud Operations". This modification will allow the Group to focus on each specific area and to better concentrate on its business growth.

The Company's vision is to become the most-innovative, value-adding Managed Infrastructure Service Provider (MISP) in Greece & Cyprus. Working towards this direction Neurosoft enhances and improves competency in new technologies and sales experience via high quality and innovative services over our field of expertise.

The Group develops the approach of the Offering Pyramid, which depicts the importance and emphasis given to the various aspects of the offering pillars:

NEURO SOFT

Annual Report of the Board of Directors for the year from January 1, 2022 to December 31, 2022 (Amounts in Euro, unless stated otherwise)

- 1. Solutions: in-house design & development using state of the art technologies and best practices, recurring revenue stream, building long-term customer relationships
- 2. Services: rendered under frame agreements,
- 3. Projects: in niche areas and in collaboration with strategic vendors.

Today the Group operates under three Business Units, Cyber Security Operations (CSO), Infrastructure & Cloud Operations (ICO) and Field Services Operations (FSO).

6.1 CSO Business Unit - Update on the solutions and services

Cyber Security Operations, having reached good maturity levels and recognition from customers, had a steady revenue growth in all areas (defensive, offensive, governance).

In the Managed Security Services (MSS) domain, Neutrify, our brand for Security Operations Centre (SOC) services, has been uplifted integrating new tools and services to make the offering more attractive to the customers (36% customer increase) and in parallel more effective in cyber security operations. The introduction of vendor agnostic Managed Detection & Response (MDR) capability allowed the delivery of a holistic cyber defence service to the customer and enabled faster incident detection and response. Furthermore, capitalizing the experience gained by the SOC team in previous years, two new services were launched, Threat Intelligence which assists in proactive threat hunting and Incident Response for the management of critical security incidents supporting the customer to address ongoing cyberattacks. Angel, the maritime cybersecurity service, delivered in partnership with Navarino, doubled the number of vessels monitored compared to 2021.

In the Security Assessment Services (SAS) domain, new services have been developed for the delivery of adversary simulations to customers (Red Teaming) and for vulnerability scanning and management as a service (VMaaS), complementing the already established Penetration Testing services. First customers for these services have been successfully served while significant growth is expected in 2023. Furthermore, the design of a new brand name (HackCraft) and additional functionality (customer portal) have been completed to allow increased customer penetration in 2023.

In the Compliance & Risk Services (CRS) domain, the virtual CISO (vCISO) service has been introduced, providing the resources, skillset and experience needed in an organization to fulfil the CISO role responsibilities. The service has proved to be very successful and significant growth is expected in the future. Furthermore, two new services have been designed to be delivered in 2023, Security by Design services, which provide expert resources to the customer to make a system or application secure throughout its lifecycle, and Ransomware Readiness Assessment services providing expert resources to the customer to assess main areas that hackers exploit for ransomware attacks and to provide the customer with a gap analysis and recommendation for security improvement.



Annual Report of the Board of Directors for the year from January 1, 2022 to December 31, 2022 (Amounts in Euro, unless stated otherwise)

6.2 FSO Business Unit

During 2022 Neurosoft faced a spike on the maintenance and rollout visits that handled mainly because of the post covid business normalization and stabilization. The company stayed focused on its strategic objective to ensure that telecom organizations and enterprises with geographically dispersed infrastructures will cope with their ultimate challenge i.e. a smooth, continuous and cost-effective operation. Towards this direction, Neurosoft undertook the technological optimization of the FSO business unit, more specifically the company invested in the modernization of the Warehousing Management System to create a state-of-the-art logistic center and to enhance the quality of services offered to the end customers either enterprise or telcos. Moreover, the Group expanded it's country-wide network to support multiple, concurrent, large scale retail projects across the country. New clients were onboarded in 2022 from the Oil & Gas and Retail verticals as a result of cross-selling efforts with ICO services. In addition, the company established a new co-operation with Nova in the field of Telco Infrastructure Services, for the provision of on-site physical installation, commissioning, and support services for access technology (LLU-local-loop unbundling). We expect that in 2023 we could expand our cooperation in other areas too.

6.3 ICO Business Unit

Enterprise Link (EL) is Neurosoft first Offering attempt in utilizing its strategy towards the modern Infrastructure.as-a-Service (IaaS) business paradigm. EL is targeted at multi-site Enterprise customers and is irrespective of the Network Access technology and Service Provider. The services prescribed under EL include the Solution Design, Implementation and Operations services including the actual equipment and licenses required all under a common monthly fee. EL is provided in cooperation with Telecom Italia Sparkle. During 2022 Neurosoft invested significant R&D effort to enhance internal operation and automation activities to create customer value from the traffic logs collected. Within 2022 we introduced more than 2.700 managed customer devices to EL, reaching in total 3.500 devices.

In parallel to the IaaS business model, the Company continued pursuing traditional ICT Systems Integration projects, ranging from Networking Solutions, Cloud Infrastructure, employee collaboration and Information Security. Neurosoft managed to enhance its Solution portfolio with new Products, Services and new worldwide Technology Providers resulting in building a very promising project pipeline for upcoming years but also receiving awards for infrastructure projects in significant organizations mainly in the Utility and Energy sectors.

While executing the corporate strategy towards enhancing the Managed Services Offering, Neurosoft has developed a solid and modular service aimed at Customers willing to outsource Operations activities of their existing ICT infrastructure. The Operations team is comprised by certified professionals for the most common equipment manufacturers capable of ensuring that strict Service Levels Agreements are met.



7. Quality Assurance

In view of Services and Operations standardisation, Neurosoft is certified under ISO9001, ISO27001, ISO 45001, ISO 20001 and ISO 14001 for IT Service Management international standards for Quality, Information Security Management, Health & Safety, IT Service Management and environmental management.

SECTION B

Principal risks and uncertainties

The Group operates in a highly competitive and especially challenging international environment, which is rapidly changing. Over the last few years the Group has systematically tried to enhance its extroversion in the geographical areas of interest, with emphasis on a continuous upgrade of products and provided solutions, while in the meantime it develops new solutions and promotes its entry into new markets, with a view to further penetrate new markets and thus strengthen its competitiveness.

The Group is exposed to a variety of financial risks, such as market risks (foreign exchange risk, interest rate risk, etc.), credit risk and liquidity risk.

1. Foreign exchange risk

Foreign exchange risk is the risk that the fair values of the cash flows of a financial instrument fluctuate due to foreign currency changes. As the Group's revenues and expenses are mainly based on Euro denominated agreements, the Group is not exposed to significant foreign exchange risk. However, the Group's Management continuously monitors the foreign exchange risks that may arise and evaluates the need for any mitigating measures.

2. Interest rate risk

Interest rate risk is the risk that the fair value of a financial instrument or its future cash flows may fluctuate because of changes in the interest rates. The Group's main exposure to interest rate risk arises from the Group's bank borrowings, which are at floating rates. Management monitors fluctuations in interest rates on a continuous basis and evaluates the need for taking positions to hedge against such risks. At 31 December 2022, if interest rates on Euro denominated borrowings had been 1,0% higher with all other variables held constant, pre-tax loss for the year would have been €3,782 higher, excluding any positive impact of interest income on deposits.

3. Credit risk

Credit risk is the risk of financial loss to the Group and the Company if a counterparty fails to meet its contractual obligations. Credit risk arises from cash and cash equivalents and trade and other receivables. For banks and financial institutions only well established with good reputation parties are accepted and the Company set limits to the degree of exposure for each financial institution. The Management of the Group ensures that sales are addressed to customers with high credit reliability and ability. Due to the expansion of the Company's activities abroad, this risk becomes real especially with respect to foreign customers from



other countries for which the effective control of credibility is not always easy. Therefore, the Group continuously develops and further evolves its internal risk management mechanisms to fully confront this risk.

4. Liquidity risk

Liquidity risk is the risk that the Group or the Company will not be able to meet their financial obligations as they fall due. Liquidity risk is kept at low levels by ensuring that there is sufficient cash on demand and / or credit facilities to meet the financial obligations falling due in the next 12 months. The Group has sufficient undrawn borrowing facilities that can be utilized to fund any potential shortfall in cash resources. For the monitoring of the liquidity risk, the Group prepares cash flows forecasts on a frequent basis to ensure it has sufficient cash to meet its needs.

5. Capital management

The primary objective of the Group's and Company's capital management is to ensure that it maintains a strong credit rating and healthy capital ratio in order to support its business plans and maximize shareholder value. An important means of managing capital is the use of the gearing ratio (ratio of net debt to equity). Net debt includes interest bearing borrowings, as well as long-term and short-term lease liabilities less cash and cash equivalents.

	GRO	UP	COMP	ANY
	31.12.2022	31.12.2021	31.12.2022	31.12.2021
Long-term borrowings	206,149	297,770	206,149	297,770
Short-term borrowings	91,621	191,622	91,621	191,622
Long-term lease liabilities	272,609	395,913	272,609	395,913
Short-term lease liabilities	357,521	341,335	357,521	341,335
Cash and cash equivalents	(3,808,313)	(1,676,697)	(3,749,981)	(1,647,393)
Net debt	(2,880,413)	(450,058)	(2,822,081)	(420,754)
Total equity	5,342,983	4,065,315	5,719,730	4,353,985
Net debt to equity	(0.54)	(0.11)	(0.49)	(0.10)

6. Risk related to political and economic conditions

The ongoing war in Ukraine following the invasion of Russia in 2022 and imposition of economic sanctions against the Russian Federation are significantly affecting the energy market and consequently the global economy. There is no direct exposure of the Group to either Russia or Ukraine, and therefore no direct effect on its financial performance from these latest developments. The Greek economy recorded solid growth in the first half of 2022, but rising inflation took its toll on growth in the second half of the year. Increasing investments, governmental support measures and the implementation of the Greece 2.0 Recovery and Resilience Package. Therefore, the war in Ukraine has only indirect effects on the Group, through high energy costs and inflationary pressures and an increase in cyber threats, which may increase demand for some of our solutions.

SECTION C

Important related party transactions

Related parties have been identified based on the requirements of IAS 24 "Related Party Disclosures".

The Group includes all entities which Neurosoft controls, either directly or indirectly (See note 1). Transactions and balances between companies in the Group are eliminated on consolidation.

The Group's financial statements are included in the consolidated financial statements of OPAP S.A. under the full consolidation method. Therefore, all companies, included in the OPAP Group, are also considered related parties, as are entities within the Allwyn Group and KKCG Group, to which OPAP S.A. belongs.

a) Transactions with related parties

Related party transactions refer to the provision and purchase of services in the normal course of business. The aggregate amounts of sales and purchases from the beginning of the year with related parties under IAS 24, are as follows:

	GRO)UP	COMP	ANY
	01.01.2022 - 31.12.2022	01.01.2021 - 31.12.2021	01.01.2022 - 31.12.2022	01.01.2021 - 31.12.2021
Sales of services				
OPAP S.A.	9,337,398	7,709,464	9,337,398	7,709,464
OPAP Sports LTD	16,175	17,568	-	-
Tora Wallet Single Member S.A	-	11,932	-	11,932
Tensorfin S.A.	-	-	-	117,996
OPAP Cyprus LTD	73,960	61,088		
	9,427,533	7,800,051	9,337,398	7,839,392
	GR	OUP	COM	PANY
	01.01.2022 -	01.01.2021 -	01.01.2022 -	01.01.2021 -
	31.12.2022	31.12.2021	31.12.2022	31.12.2021
Purchase of services				
Tensorfin S.A.	-	-	-	269,443
Metasan S.A.	21,944	111,592	21,944	111,592
	21,944	111,592	21,944	381,035

Board of Directors and Key Management

The compensation of the members of the Board of Directors and key management personnel for the Group and the Company for fiscal year 2022 amounted to €765,356 (2021: €915,551).

Further to the above we note:

- No loans or credit facilities have been granted to the members of the Board of Directors or to other executive members of the Group (including their families).
- Apart from the above remuneration no other transactions between the Company and the executives and Board members exist.
- All transactions mentioned above are carried out at arms' length.

b) Balances with related parties

The closing balances of receivables and liabilities at year end, which have resulted from transactions with related parties under IAS 24, are as follows:

	GRO	OUP	СОМР	ANY
	31.12.2022	31.12.2021	31.12.2022	31.12.2021
Trade receivables from related parties				
OPAP S.A.	1,644,348	1,788,220	1,644,348	1,788,220
OPAP Cyprus LTD	3,560	30,106	-	-
OPAP Sports LTD	360	1,535	-	-
	1,648,268	1,819,861	1,644,348	1,788,220
Other receivables from related parties				
- Loans granted to related parties Neurosoft Cyprus Ltd			125,230 125,230	125,230 125,230
Other receivables from related parties		-	123,230	123,230
Neurosoft Cyprus Ltd			45,027	45,027
Provision for impairment Total other receivables from	-	-	45,027 (170,257)	45,027 (170,257)
related parties	-			

	GRO	GROUP		COMPANY	
	31.12.2022	31.12.2021	31.12.2022	31.12.2021	
Trade payables to related parties					
OPAP S.A.	9,486	-	9,486	-	
Neurosoft Cyprus Ltd	-	-	-	3,000	
Metasan S.A.	10,223	10,495	10,223	10,495	
	19,709	10,495	19,709	13,495	

SECTION D

Detailed information in accordance with the provisions of article 4, paragraph 7 of Law 3556/2007, as in force and relevant explanatory report

1. Share capital structure

Following the resolution of the Ordinary General Shareholders Meeting held on 14/06/2021 the share capital of the Company amounted to $\le 3,965,612$ and was divided into 25,584,594 ordinary registered shares with a nominal value of Euro ≤ 0.155 each.





For each share all the rights and obligations are defined by law and the Articles of Association. The ownership of the share automatically entails acceptance of the Articles of Association and the decisions taken in accordance with the law and the Statute of the various corporate bodies.

Each share carries the right to one (1) vote.

All shares of the Company are listed on the Euronext Growth Milan market, organized and managed by the Italian Stock Exchange.

2. Restrictions on the transfer of shares of the Company

There are no restrictions on the transfer of shares.

3. Shares with special control rights

There are no issued shares that offer special control rights.

4. Restrictions on voting rights

There are no restrictions on voting rights.

5. Shareholders' agreements

The Company is not aware of any agreements between shareholders, which impose limitations on the transfer of shares or on the exercise of voting rights.

6. Rules of appointment and replacement of members of the Board of Directors and amendment of the Company's Articles of Association, which differ from the provisions of Law 4548/2018.

Regarding the appointment and replacement of members of the Board of Directors, as well as, the amendment of the Articles of Association, there are no rules that differ from the provisions of Codified Law 4548/2018, as was in force during 2022.

7. Authority of the Board of Directors or some of its members to issue new shares or acquire treasury shares of the Company in accordance with Article 49 of Law 4548/2018.

There is no specific authority of the Board of Directors or of certain members of the Board of Directors to issue new shares or acquire treasury shares in accordance with Article 49 of Law 4548/2018, as was in force during 2022.

8. Significant agreements which become operative, modified or terminated upon a change of control of the Company following a public offer.

There is no significant agreement concluded by the Company, which is set in force, modified or terminated upon a change of control following a public offer.





any public offer.

Annual Report of the Board of Directors for the year from January 1, 2022 to December 31, 2022 (Amounts in Euro, unless stated otherwise)

9. Significant agreements with members of the Board of Directors or with employees of the Company There isn't any agreement between the Company and the members of its Board of Directors or staff, which provides compensation in case of resignation or dismissal without cause or termination of employment due to

Explanatory report on the information, which is prepared in accordance with article 4, paragraph 8 of Law 3556/2007.

The numbering in this explanatory report follows the same numbering of the relevant information under Article 4, paragraph 7 of Law 3556/2007 as in force, as the information listed below:

- 1. The structure and mode of formation of the share capital of the Company is set out in detail in Article 5 of the Articles of Association. The Company's shares were listed on the Euronext Growth Milan market on 8 May 2009 and are traded in the above Stock Exchange continuously to date.
- 2. No such restriction exists under the law or the Articles of Association, or any other agreement.
- 3. Data on the number of shares and voting rights of persons who have significant participation, are drawn from the Company's share register and relevant disclosures notified to the Company by law.
- 4. There are no other classes of shares, only common shares with voting rights.
- 5. The Company has not been notified of any such limitations.
- 6. Nor has the Company been notified of such agreements.
- 7. In these specific issues, the Articles of Association do not deviate from the provisions of Law 4548/2018 as was in force during 2022.
- 8. No such special responsibility exists.
- 9. In the absence of such agreement, there is no need for any explanation.
- 10. Similarly, in the absence of such agreements there is no need for any explanation.



SECTION E

Information on labor and environmental issues

LABOR ISSUES

- 1. The Group as of 31.12.2022 and 31.12.2021 employed 215 and 192 people respectively.
- The basic principle governing the Group's operation is the continuous training and education of its
 personnel and the strengthening of corporate consciousness at all operation levels and activities of
 the Group. The Group's main concern is to constantly train and keep all staff on the cutting edge of
 knowledge.
- 3. The Group recognizes the need for continuous improvement of its environmental performance based on the principles of sustainable development and in compliance with legislation and international standards, aiming to achieve a balanced economic development in harmony with the natural environment. Following the above-mentioned principles, the Group carries out its activities in a manner that ensures the protection of the environment on the one hand and the protection of the health and safety of its personnel on the other.
- 4. The Company follows the principles and procedures that have been determined within the Group based on widely accepted best practices and standards, in order to reassure that it has the adequate and capable personnel to efficiently meet the business targets of the Company.

These principles and procedures refer to the following matters:

- (i) Policy of differentiation and of equal opportunities (independently of the sex, religion, disabilities and/or other criteria)
- (ii) Respect to the personnel rights
- (iii) Health and Safety of the employment environment
- (iv) Training and skills development
- (v) Clearly defined job descriptions and responsibilities
- (vi) Transparency, consultation and participation of personnel

The above principles are reflected in the Group's policies with regard to labor and environmental issues and apply as well to the administrative and the Management bodies of the Group. The Board of Directors is considered diverse, competent and experienced since it is comprised in its majority of executive and non-Executive Members from various industries, nationalities and age groups. Although the Gropup does not have a specific policy of the allocation of the members of the above bodies in terms of age, sex, academic and professional background, the applicable legislation is followed to ensure the best practices and is assessed regularly to ensure the best possible compliance.



ENVIROMENTAL ISSUES

Neurosoft acknowledges its responsibility to actively contribute to the efforts to protect the environment and conserve natural resources and is committed to minimize environmental impacts concerning its activities, products and services. To this end, Neurosoft has established appropriate policies and takes appropriate actions to prevent pollution, reduce waste and minimize consumption of resources, based on principles and recommendations from best practices and international standards (ISO 14001).

Neurosoft's aspects of environmental policy include:

- Compliance with laws: The Group ensures compliance with applicable local, national and international environmental laws and provisions as well as other requirements to which the Group subscribes related to its environmental aspects.
- **Risk management:** The Company identify and manage environmental and social risks that stem from the activities.
- Waste minimization: To limit the impact on the environment, the Group minimizes the waste produce and recycle or manage the paper, ink and equipment we no longer use.
- Use of environmentally friendly products: The Group uses ecolabel products, carefully selects its suppliers and tries to share the same environmental attitude with them.
- Ongoing Environmental awareness: The Group educates, trains and motivates the employees to carry
 out tasks in an environmental responsible manner and try in raise awareness to the shareholders, and
 suppliers.
- **Green ICT:** The Group has adopted a green ICT strategy to minimize its digital footprint, by reducing the use of hazardous materials, maximizing energy efficiency during the product's lifetime, relying on cloud computing and virtualization technologies for saving resources and energy, reducing the cost of product's life-cycle and promoting the biodegradability of unused and outdated products.

Neurosoft is committed to continual improvement of environmental performance. In addition, the Company in recent years participates in the recycling of waste material with certified recycling companies.

SECTION F

Evolution, performance and position of the Company and Group - Financial and non-key performance indicators

This section includes a proper and concise representation of the development, performance and position of the whole business included in consolidation. This display has been created in such a way as to provide a balanced and comprehensive analysis of the above categories of issues, which correspond to the size and complexity of the companies' activities, which are included in the consolidation. Furthermore, at the end of this display some indicators are provided (financial or not) which the Board of Directors evaluates as useful for a better understanding of the above issues.

1. Financial and Operational Highlights of 2022

The key financial figures of the Group are as follows:

	31.12.2022	31.12.2021
Revenue	23,012,051	15,761,441
Gross profit	5,288,994	3,523,723
Net profit /(loss)	1,275,798	897,684
EBITDA	2,887,137	1,682,907
Adjusted EBITDA (excl. IFRS 16 impact)	2,474,811	1,969,895

Below are presented certain Alternative Performance Indicators (APIs) of the Group arising from its financial statements. The Alternative Performance Indicators should not be considered as a substitute for other figures and have been calculated in accordance with the provisions of International Financial Reporting Standards.

	31.12.2022	31.12.2021
Gross profit margin	22.98%	22.36%
Net profit margin	5.54%	5.70%
EBITDA / Revenue	12.55%	14.96%
Current ratio	1.54	1.71
Debt / Equity	1.59	1.30
Equity / Total assets	38.57%	43.54%
Revenue / Total assets	1.66	1.69

Gross profit and Net profit margin

Gross profit margin is expressed as a percentage of revenue and it is a measure of the Group's efficiency. Net profit margin is the loss attributable to owners of the Company as a percentage of revenue.

EBITDA as a % of Revenue

EBITDA as a percentage of revenue is calculated as the ratio of earnings before interest, tax, depreciation, amortization and impairment (EBITDA) over revenue for the year.

Current ratio

Current ratio is a measure of Group's liquidity and it shows how many times the current assets cover the current liabilities of the Group. It is calculated as current assets divided by current liabilities.

Debt / Equity

Calculated as the ratio of total liabilities at the end of the year over equity at the end of the year and is used to evaluate the Group's financial leverage.



Annual Report of the Board of Directors for the year from January 1, 2022 to December 31, 2022 (Amounts in Euro, unless stated otherwise)

Equity / Total assets

Calculated as the ratio of total equity at the end of the year over total assets at the end of the year and it measures the shareholder's residual interest on Group's assets.

SECTION G

Anticipated course and Company's development for the year 2023

In fiscal year 2022 Neurosoft achieved the highest sales revenue in its history due to its operational flexibility and the continued brand awareness, despite the clearly difficult global environment affecting the domestic market and economy. The current robust financial position will be a strong basis for achieving 2023 financial and business goals. The Group's strategic plan is to become the most innovative, value-adding Managed Infrastructure Service Provider (MISP) in Greece and Cyprus and to brand Neurosoft as synonymous with security and trust. Scale, efficiency, new technologies and automation are the key priorities in order to be able to offer a "best of breed" commercial approach to the customersMoreover, Governmental institutions are expected to heavily invest in ICT over the next 5 years, therefore the Group's objective is to position Neurosoft among the key market players, through partnerships in Greece, as well as in Cyprus.

SECTION H

Subsequent events

SNFCC - Stavros Niarchos Foundation Cultural Center

In February 2023, after a formal demanding RFP process, Neurosoft has been awarded through a tendering process a new contract from the emblematic Stavros Niarchos Cultural Center. The Company has a well-established record of effective and efficient performance with SNFCC since 2016, as it was the incumbent vendor for the services contracted.

The new contract covers the provision of operation, maintenance, technical support and gradual upgrade of the SNFCC ICT infrastructure and practically confirms beyond any doubt the customer satisfaction culture on which Neurosoft is permanently targeting.

The contract duration is 5 years (plus 1 year option) and the total contract value is €2,83 Millions.

PPC (Public Power Corporation)

In the context of expanding its commercial presence with new retail stores all over Greece, PPC issued a tender for an integration multi-pilar project concerning the supply, development and installation of digital



Annual Report of the Board of Directors for the year from January 1, 2022 to December 31, 2022 (Amounts in Euro, unless stated otherwise)

signage systems, customer service systems, self-service kiosks as well as Integration Services for the unified and central monitoring of the entire infrastructure and after sales support.

In February 2023, Neurosoft has been awarded with the part of the project concerning the integrated infrastructure for 168 PPC's stores (SD Branch concept), pertaining to the design, implementation, deployment and operation of WAN, LAN, WiFi infrastructure with Single pane-of-glass network security. The contract duration is 3 years (plus 1 year option) and the total contract value is €900k.

Vodafone (End Customer HEDNO S.A. (Hellenic Electricity Distribution Network Operator S.A.))

In January 2023, the Hellenic Electricity Distribution Network Operator S.A. awarded the Union "Vodafone - Net Company/ Intrasoft" with a 5-year contract for the supply, implementation, maintenance and operation of an Information System for the protection of documents and data and the management of user access to the IT & OT information systems of HEDNO.

Neurosoft will act as subcontractor of Vodafone and shall undertake the provision of Document Grading and Marking Solution, Data Leakage Protection Solution, Management of user rights in documents as well as Public Cloud Service.

The contract duration is 3 years (plus 1 year option) and the total contract value is €4,16 millions.

Further Information

As of the day of the drafting of this report, there are no other significant events that have occurred since the end of the current fiscal year apart from the following:

- None of the companies included in the consolidation owns shares or stakes as Articles 48,49,50 of the Law 4548/2018.
- Regarding the planned growth of the Company as well as that of the Group, relevant analysis is presented in Section G of this Report.

SECTION I

Research and Development

The Group's research and development activities are carried out mostly on the following areas:

- 1. By participating to EU R&D programs with Educational Institutions in Greece and abroad. Specifically the Company has participated in 2 programs of the Horizon 2020 Innovation program for exchange of knowledge on the IT and cyber security sector (goal is to chart emerging technologies for teaching and learning), where various technology companies and Academic institutions participate with the purpose of automating the collection of digital evidence in an electronic format and medium.
- 2. By establishing an internal R&D on Security vulnerabilities research to identify vulnerabilities to various software programs and platforms and notify such discoveries to the owners of such programs through their



Annual Report of the Board of Directors for the year from January 1, 2022 to December 31, 2022 (Amounts in Euro, unless stated otherwise)

Bug Bounty Programs or their Security Vulnerability Reporting and Response so they may proceed with correcting them.

SECTION J

Corporate Governance Statement

This Corporate Governance Statement (Declaration) is drafted according to Article 152 of Law 4548/2018, as was in force during 2022. It consists of a special section of the Annual Board of Directors Report and contains all statutory data information.

In particular, the structure of this Corporate Governance Statement is as follows:

- A. Statement of compliance with the Corporate Governance Code as applies
- B. Divergence from the Corporate Governance Code and Justification of these divergences
- C. Corporate governance practices applied by the Company in addition to the provisions of the law
- D. Description of the internal control and risk management system(s) regarding the preparation process of financial statements
- E. Data on the control status of the Company (information (c), (d), (f), (h) and (i) of paragraph 1 of Article 10 of Directive 2004/25/EC)
- F. Board of Directors and Committees
- G. General Meeting and Shareholders' Rights

A. Statement of compliance with the Corporate Governance Code

Law 4706/2020, has amended the provisions of L. 3873/2010 and has incorporated in Greek law and legal order, the European Union Directive EE 2017/828 and EE Regulation 2017/1131 as codified with Law 4722/2020, basically enacts the adoption of the Corporate Governance Code by listed companies, while in the meantime it establishes the obligation of drafting this Declaration.

The Company, compliant with the requirements and regulations of the Law 3873/2010 as amended, has drafted and implemented its own Corporate Governance Code, the text of which is available on the legally registered Company's website www.neurosoft.gr which is on the process of revision to comply with the L. 4706/2020.

The preparation of this Code, which the Company has decided to apply on its own initiative, aims for the continuous improvement of the corporate and institutional framework, of the broader business environment as well as for the improvement of the Company's competitiveness as a whole.

During the establishment of this Code all the principles of corporate governance followed by the Company have been taken into consideration according to the applicable legislation <u>(especially the provisions of Law 4548/2018)</u>, as well as recommendations and general content of the Corporate Governance Code which was



Annual Report of the Board of Directors for the year from January 1, 2022 to December 31, 2022 (Amounts in Euro, unless stated otherwise)

issued by the Hellenic Federation of Enterprises and then amended in the first revision by the Hellenic Corporate Governance Council as in force pursuant to the provisions of the above mentioned applicable legislation.

It is noted that for reasons of completeness the Corporate Governance Code, which has been drafted and implemented by the Company (hereinafter referred for brevity as the "Code"), has been approved by adoption of resolution of the Company's Board of Directors on 21/6/2012 as changed with the Company's Board of Directors resolutions of 27.12.2016 and 31.07.2017 accordingly.

B. Divergence from the Corporate Governance Code and justification of those divergences

The Company has decided on its own initiative to prepare and apply its own Corporate Governance Code, to establish a corporate governance framework, taking into consideration the specific features of its operation and the identification of any needs dictated by the organization and operation of the Company.

The configuration of this Code, however, is a dynamic process, which in view of the consultation that takes place at the moment for the amendment of the applicable legislation and specifically the new law for the societes anonymes L. 4548/2018 and the new law for the Corporate Governance L. 4706/2020 is expected to be continued.

Within this framework, the Company according to the Company's Board of Directors resolution of 31.07.2017 has decided to establish an audit and a remuneration Committee as described on the legally registered Company's website www.neurosoft.gr.

C. Corporate governance practices applied by the Company in addition to the provisions of legislation

The Company, as far as corporate governance issues are concerned, applies so far, the provisions of applicable laws, which has incorporated in the Articles of Association, the Internal Operation Regulation and the Audit Manual. Additionally, the Company has its own Corporate Governance Code, which is compatible with the provisions of the above legislation and includes a series of additional corporate governance practices, which are included as a whole in the Code provisions, the text of which is available on the legally registered Company's website www.neurosoft.gr.

D. Description of the internal control and risk management systems of the Company regarding the process of financial statements preparation

The internal Audit system consists of all those functions established by the Company in order to ensure its belongings, to identify and manage the main risks it is facing or might face in the future, ensure that the data, based on which the financial statements have been prepared, is correct and accurate, as well as that the current legal framework is compiled and law principles and policies adopted by the Administration, are being applied.



Annual Report of the Board of Directors for the year from January 1, 2022 to December 31, 2022 (Amounts in Euro, unless stated otherwise)

The object of the internal control system consists of the rational allocation of the Company resources, the protection of business reputation, the adoption of better operation methods based on the experience gained and therefore a better possibility of evaluating risks arising from the business activity.

The existence of an advanced system of internal audit involves the further development of the Company, the improvement of its performance through the adjustment of strategic options and corporate goals, the reduction in incidences of losses by recording the various types of risk, the compliance with regulatory mechanisms and treatment of adverse conditions, with the ultimate aim of improving the efficiency of the Company.

To ensure that the financial figures that are included in the separate and consolidated financial statements are correct and accurate, the Company implements specific control procedures:

- Entries are performed by the accounting department of the company under strict procedures that require all documents to have the appropriate authorized signature.
- The accounting department performs periodic reconciliation of payroll accounts, customer balances, suppliers balances, VAT etc.
- The Company maintains fixed asset register and calculates depreciations based on International Financial Reporting Standards and relevant tax rates provided.
- The Group annually prepares the consolidated and the separate per subsidiary budgets for the next financial year, which are presented to the Board of Directors for approval.
- Every month a detailed presentation of separate per subsidiary and consolidated financial results is prepared and communicated to Management.
- All companies in the Group follow the same accounting policies in accordance with the International Financial Reporting Standards.
- Relationships and transactions between Group companies are reviewed.
- Periodical and extraordinary stock counts are conducted.
- Accounting and IT systems of the Company are monitored.
- The fees and all kinds of benefits to the Board of Directors members are being reviewed and are in accordance with the Company's operating regulations, the Articles of Association and the relevant legislation.
- The accounting department of the Group collects all the necessary data from the subsidiaries, the consolidation entries are recorded, and the financial statements are prepared according to International Financial Reporting Standards.
- There are specific procedures for the preparation of the financial statements which include specific deadlines, responsibilities and update of the required disclosures.
- Finally, the software system used by the Company is developed and constantly upgraded by its IT department to be adjusted to the constantly expanding and specialized needs with the aim of supporting the long-term goals and prospects of the Company. The IT department is among other things, responsible for the implementation of the security processes (backups on a daily basis, access to files, also all programs have specific people using their own



passwords, etc.) and of security procedures which have been established by the Company (anti-virus software, email protection) and the applicable legislation including GDPR (EE Regulation 2016/679).

- The Board of Directors continuously monitors the adequacy of the Company's Internal Audit System as:
 - it has approved the Internal Operating Regulation of the Company which includes adequate policies, procedures and regulations that comprise the Internal Audit System applied by the Company,
 - ii. The Members of the Company's Board of Directors are recipients of the reports prepared by the Internal Audit of the Company. Through these reports various areas / operations of the Company are evaluated, as well as the adequacy of the Internal Control Systems applicable to them.

E. Information provided for in (c), (d), (f), (h) and (i) of paragraph 1 of Article 10 of Directive 2004/25/EC In terms of control the company complies with the following provisions of the applicable legislation:

1. Article 10, paragraph 1 of Directive 2004/25/EC of the European Parliament and of the Council of April 21st, 2004 on takeover bids, provides the following for companies the shares of which are admitted to trading on a regulated market:

"Member States ensure that the companies referred to in Article 1, paragraph 1 publish detailed information on the following:

- a) capital structure, including titles which are not traded on a regulated market of a Member State and, where appropriate, an indication of the different classes of shares, with the rights and obligations attached to each class of shares and the percentage of the total share capital represented,
- b) all the restrictions on the transfer of titles, such as limitations on titles holding or the obligation of approval by the Company or other titles holders, according to Article 46 of Directive 2001/34/EC,
- c) significant direct and indirect shareholdings (including indirect shareholdings through pyramid structures and cross-shareholdings) according to Article 85 of Directive 2001/34/EC,
- d) the holders of any titles with special control rights and the description of these rights,
- e) the control system that might be provided in an employee participation system, where the control rights are not exercised directly by the employees.
- f) any restrictions on voting rights, such as limitations of the voting rights of holders of a specific percentage or number of votes, deadlines for exercising voting rights, or systems whereby, in cooperation with the Company, the financial rights attached to titles are separated from the holding of titles,
- g) agreements between shareholders which are known to the Company and may result in restrictions on the transfer of titles and / or voting rights within the meaning of Directive 2001/34/EC,
- h) the rules governing the appointment and replacement of board members as well as the amendment of the Articles of Association,
- i) the powers of Board Members, regarding the possibility of issuing or repurchasing shares in particular,



- j) any significant agreements in which the Company participates, and which shall come into force, be amended or expire upon change of Company control following a public offer, and the effects thereof, unless its disclosure would cause serious damage to the Company by its nature. This exception does not apply when the Company is specifically obliged to disclose such information under any other legal requirements, any agreement between the Company and its board members or employees, which provides compensation in case of resignation or dismissal without valid reason or if their employment ceases because of a public offer."
- 2. The above information is given in detail below. As far as elements c, d, f, h and i of paragraph 1 of Article 10 are concerned, the Company states the following:
- Relative to point c: significant direct and indirect shareholdings of the Company are as follows:
 - a) "Neurosoft Cyprus Ltd", headquartered in Cyprus, in which the Company holds a stake of 100%,
 - b) "Neurosoft Romania Srl" headquartered in Romania, in which the Company holds a stake of 95% indirectly through its subsidiary Neurosoft Cyprus Ltd.

Furthermore, significant direct or indirect shareholdings in the share capital and voting rights of the Company are as follows:

Shareholders	Number of shares	Percentage %
OPAP INVESTMENT LIMITED	9,770,444	38.19%
OPAP INTERNATIONAL LIMITED	6,401,241	25.02%
INTERNATIONAL GAME TECHNOLOGY PLC	4,176,537	16.32%
OPAP CYPRUS LIMITED	1,154,315	4.51%
FREE FLOAT	4,082,057	15.96%
Total	25,584,594	100.00%

Important Notes:

- Relative to point d: there are no titles or other securities (including shares), which confer special
 audit rights.
- Relative to point f: no restrictions on voting rights are known (such as restrictions on voting rights of
 holders of a specific percentage or number of votes, deadlines for exercising voting rights, or systems
 whereby, in cooperation with the Company, the financial rights attached to titles are separated from
 the holding of titles. Regarding the exercise of voting rights at the General Assembly, extensive
 reference is made in Section 3 of this Corporate Governance Statement.
- Relative to point h: regarding the appointment and replacement of members of the Board of Directors
 of the Company, as well as, the amendment of the Articles of Association of the Company, there are
 no rules that differ from the provisions of the Law 4548/2018, as currently applicable. These rules
 are described in detail in Section 2.1 of this Corporate Governance Statement.



 As to point i: there are not any special powers of the Board of Directors regarding issuing or repurchasing shares.

F. Board of Directors and Committees

1. Board of Directors

The Board of Directors consists of five (5) to nine (9) executive and non-executive members. At least three (3) of them are non-executive members and at least one independent member. The Board members are elected by the General Meeting of Shareholders to serve for five (5) years. The executive members are involved in the daily management issues of the Company while the non-executive directors are responsible for the progress of all corporate issues.

If a position of a Director becomes vacant due to death, resignation or for any other reason, then the remaining Directors, provided that they are at least three (3), must elect a provisional replacement for the remaining term of office of the Director being replaced. This election is submitted for approval to the following Ordinary or Extraordinary General Meeting of Company's Shareholders. The actions of the provisional replacement elected by the Board of Directors are valid even if the General Meeting refuses to validate his/her election and elects another definitive Director. The current Board consists of seven (7) members, of which two (2) executive, four (4) non-executive and one (1) independent non-executive.

The following table includes the members of the Board as of 31/12/2022:

Board of Directors Member	Position
Anastasia Verra	Chairman of BoD (non-executive)
Epameinondas Paschalidis	CEO of the Company (executive)
Petros Xarchakos	Member of BoD (executive)
Martin Chladek	Member of BoD (non-executive)
Kamil Ziegler	Member of BoD (non-executive)
Evangelos Kollias	Member of BoD (non-executive)
Themistoklis Polizos	Independent Member of BoD (non-executive)

Note:

All the aforementioned members of the Board have Greek citizenship, except for Mr. Martin Chladek and Mr. Kamil Ziegler who have Czech citizenship.

2. Powers of the Board of Directors

The Board of Directors manages and represents the Company and is competent to decide on every matter concerning the Company's management, the pursuit of the objectives of the Company's scope and the management of its assets, except for those matters under the exclusive jurisdiction of the General Meeting



Annual Report of the Board of Directors for the year from January 1, 2022 to December 31, 2022 (Amounts in Euro, unless stated otherwise)

according to the Law or the Articles of Association. Any actions of the Board of Directors, even actions not included in the Company's scope, are binding on the Company before third parties, except where it is proven that the third party involved was aware or should have been aware of this encroachment. Adherence to publication formalities regarding the Company's Articles of Association or its amendment does not constitute proof on its own. Any limitations to the power of the Board of Directors by the Articles of Association or by a resolution of the General Meeting cannot be used against third parties acting in good faith, even if they have been subject to the publication formalities. The Board of Directors may, in writing only, assign the exercising of all its powers and jurisdiction (except for those demanding collective action), as well as the Company's representation, to one or more persons, who may or may not be Directors, while also determining the extent of this assignment. In any case, the jurisdiction of the Board of Directors is subject to articles of Chapter 6 of the Law 4548/2018, as was in force in 2022.

The main, non-assignable responsibilities of the Board (meaning that the decision requires prior approval by the Board of Directors or, if necessary, subsequent validation on behalf of the Board), include:

- the approval of the long-term strategic and operational objectives of the Company,
- the approval of the annual budget and business plan and decision-making on major capital expenditures, acquisitions and divestitures,
- the selection and, if necessary, replacement of the executive management of the company, as well
 as the supervision of succession planning,
- the performance appraisal of senior management and the harmonization of remuneration of senior executives with the long-term interests of the Company and its shareholders,
- the assurance of the reliability of the financial statements and figures of the Company, the financial information systems and the data available in public, as well as the assurance of the effectiveness of internal and risk management control.
- the vigilance regarding existing and potential conflicts of interest between the company and the
 company's management, Board members or major shareholders (including shareholders with direct
 or indirect power to modulate or influence the composition and the behavior of the Board), and the
 appropriate handling of such conflicts
- the assurance of an effective regulatory process of Company Compliance,
- the responsibility for decision-making and monitoring of the effectiveness of the Company's management system, including decision-making and delegation of powers and duties to other employees, and
- the formulation, dissemination and application of the basic values and principles governing the Company's relations with all parties, whose interests are connected with those of the Company.

3. Board of Directors operation

Regarding the operation of the Board of Directors, the Articles of Association provides the following:

Convening of the Board of Directors



Annual Report of the Board of Directors for the year from January 1, 2022 to December 31, 2022 (Amounts in Euro, unless stated otherwise)

Upon its election, the Board of Directors meets and is constituted as a body, electing its Chairman, its Vice-chairman (if any) and the Chief Executive Officer and /or Managing Director(s), as well executive, non-executive and independent). The same person may be Chairman or Vice-Chairman and Managing Director at the same time.

The Chairman of the Board of Directors presides at the meetings. When the Chairman is absent or unable to perform his duties, his represented in his full responsibilities by the Vice-chairman or the Chief Executive Officer. Finally, any Executive Member may be replaced by another Director, who is appointed by the Board of Directors. Also, the Board of Directors may elect its Secretary, who may, but does not have to, be a Director.

Role of the Chairman of the Board of Directors

The Chairman shall preside over the Board of Directors. She is a non-executive member. The Chairman is also responsible for ensuring prompt and accurate reporting to the members of the Board of Directors and effective communication with all shareholders, focusing on fair and equitable treatment of the interests of all shareholders.

CEO

The CEO is an executive member and responsible for setting the agenda, besides all the other possible responsibilities, ensuring the proper execution of tasks regarding the organization of the Board and the effective conduct of its meetings as well responsible for the implementation of the strategic objectives of the Group and the case management (day - to - day management) of the Company. The CEO reports to the Board of Directors. He is in charge of all sectors and departments of the Company and is responsible among other things for:

- the achievement of the objectives of the annual budget,
- the evaluation of risks and the implementation of measures and procedures to effectively deal with them,
- the coordination of the senior management team, overseeing and ensuring profitability for the proper operation of the Company,
- suitability assessment systems and procedures regarding the operation of the Company and the suggestion and / or implementation of improvements
- the monitoring of the progress of projects, taking corrective actions where necessary and the efficient allocation of resources between projects,
- ensuring the implementation of the Company's decisions, as well as updating the Board of
 Directors and the Management Board on matters of the Company. The CEO is responsible for
 the coordination of individual departments of the Company and the submission of
 recommendations to the Management Board, with respect to matters within the competence
 of the Board.

The Executive Member has the same powers and responsibilities as the CEO.





Decision Making

The Board is in quorum and validly convenes when it is present or when half the Board plus one Director are represented, never though, when the number of Directors who attend in person is less than three (3). For calculating the quorum, any resulting vote shall be omitted.

Resolutions of the Board shall be taken by an absolute majority of the directors who are present and represented except in cases of Article 5 § 2 of the Articles of Association.

Representation of members of the Board

A director who is prevented from attending can only be represented by another Director. Each Director may represent only one absent member. In this case this Director has two (2) votes.

4. Board of Directors' Meetings

The Board meets regularly and following the provisions of the articles 90, 91, 92, 93 and 94 of Law 4548/2018. The Board shall be convened by the CEO, by invitation notified to the members of the Board at least (2) two working days before the meeting. All the items of the agenda must be clearly indicated in the invitation, otherwise decision making is allowed only if all members of the Board are present or represented and no one disagrees with the decision making.

During 2022, fifteen (15) Board meetings took place.

Minutes of the Board of Directors

The minutes of the discussions and decisions of the Board of Directors are kept in a special book and are signed by the Directors present at the meeting. Any Director in disagreement may request that a summary of its opinion be recorded in the relevant meetings. Copies or excerpts of the Minutes of the Board of Directors are validated by the Chairman or the Chief Executive Officer.

Compensation of Directors

An amount set annually by a specific resolution of the Ordinary General Meeting may be paid to each Director for transportation expenses and as remuneration for attendance of each Board meeting or as any other type of remuneration or compensation for any reason.

- G. General Meeting and Shareholders' Rights
- 1. Competence of the General Meeting



Annual Report of the Board of Directors for the year from January 1, 2022 to December 31, 2022 (Amounts in Euro, unless stated otherwise)

The General Meeting, convening in accordance with the Articles of Association and the applicable Law, represents all the shareholders and constitutes the supreme body in the Company, having the authority to make decisions on every corporate matter. Its lawful resolutions are also binding on the partners who are absent or disagree with them. The General Meeting is the only competent body for making decisions on:

- (a) extension of duration, revival, dissolution of the company, merger, conversion, breaking up, without prejudice to the Board of Director's competence in case of absorption or demerger, in accordance with Law 4601/2019;
- (b) amendment of the Articles of Association, except for any amendments or adjustments to the Articles of Association effected by the Board of Directors in the cases explicitly provided by law; Any increases (ordinary or extraordinary) and the decreases of the share capital are deemed to be an amendment to the Articles of Association;
- (c) issue of bond loans in accordance with the provisions of Chapter D' of Law 4548/2018, as in force;
- (d) issue of extraordinary founding titles as per article 76 of Law 4548/2018 and the issue of preference shares as per article 38 of Law 4548/2018;
- (e) approval of the overall management according to article 108 of Law 4548/2018 and discharge of the auditors;
- (f) election of the members of the Board of Directors, without prejudice to article 22 hereof;
- (g) election of the auditors;
- (h) appointment of the liquidators;
- (i) approval of the separate and consolidated financial statements;;
- (j) annual profit distribution;
- (k) The acquisition or disposal of significant holdings in companies. Significant holdings in companies shall mean holdings in terms of shares or assets which assessed as a whole for a period of 12 months meet one of the following conditions: (aa) The total acquisition or sale price of the said holdings exceeds the Company's open market value, calculated on the basis of the stock exchange price of the Company's share at the time of acquisition or sale, or (bb) The total assets, turnover or profits of the company, relating to significant holdings, multiplied by the ratio of the holding acquired or sold to the total financials of the relevant company, exceeds the corresponding figure for the Company; and
- (l) any other matters provided by Law or by the Articles of Association.

2. Convocation of the General Meeting

The Ordinary General Meeting of shareholders is convoked by the Board of Directors and convenes regularly, once a year, at the Company's registered offices and up to the 10th day of the 9th month following the ending of the Company's fiscal year. The Company however follows as well the convocation rules of the Euronext Growth Milan market where it is listed. The Board of Directors may convoke an extraordinary General Meeting whenever it deems it to be necessary. Exceptionally, the General Meeting may convene in a different location in Greece, following the provisions of the applicable legislation and when the Meeting is attended by shareholders or their proxies representing the total share capital and no shareholder is opposed to hold a meeting and pass a resolution.



Invitations for the convocation of an Ordinary or Extraordinary General Meeting, except for repeat meetings and their equivalents, are published and uploaded according the applicable legislation at least twenty (20) full days prior to the set meeting date.

It is clarified that non-business days are also counted. Both the day the invitation is issued and day of the Meeting are not counted.

3. Representation of Shareholders in the General Meeting

Shareholders entitled to attend the General Meeting may be represented therein by a legally authorized person.

4. Chairman of the General Meeting

The Chairman of the Board of Directors or, when the Chairman is unable to perform the duties, the CEO or, when the CEO is also unable, the most senior among present Directors presides temporarily over the shareholders' Meeting. After the list of shareholders with voting rights has been approved, the meeting proceeds to the election of its Chairman and one Secretary, who count the votes as well. The aforementioned persons are elected by roll call. The Chairman of the General Meeting must necessarily be a shareholder or a shareholder's proxy. The Secretary may not be a shareholder.

5. Obligations arising from the provisions of Law 4548/2018

Twenty (20) days before the Annual Ordinary General Meeting the Company will publish on its website, both in Greek and English, information on:

- the date, time and place of the General Meeting of Shareholders;
- the basic rules and practices of participation, including the right to propose items for the daily agenda and ask questions, and the deadlines for exercising these rights;
- Voting procedures, terms of representation by proxy and the forms used for proxy voting;
- the proposed daily agenda for the meeting, including drafts of the resolutions upon the discussion and voting, and accompanying documentation as well;
- the proposed list of candidates for Board membership and their resumes in case of election of members; and
- the total number of shares and voting rights on the date of convocation.

A summary of the minutes of the General Meeting of Shareholders, including the results of voting for each resolution of the General Meeting, will be available on the Company's website within fifteen (15) days from the General Meeting of Shareholders, translated into English, if that is required by the shareholder structure of the Company and is economically feasible.

The Chairman of the Board of Directors, the Chief Executive Officer or the General Manager where applicable, even the chairmen of the committees of the Board, as well as the auditor will be attending the General



Annual Report of the Board of Directors for the year from January 1, 2022 to December 31, 2022 (Amounts in Euro, unless stated otherwise)

Meeting in order to provide the shareholders with accurate information regarding issues of their competence and further clarifications, following the questions addressed. Consequently, the Chairman of the General Meeting shall provide the shareholders with the essential time to this purpose.

6. Participation and voting rights

The share rights and options are proved by a relevant certificate, issued by the Company or any other person expressly authorized to do so by the Board of Directors. For the exercise of the share right, taken that the shares are traded on Euronext Growth Milan market, the above-mentioned certificate is issued by the shares custodian financial institution per each shareholder and is filed in the Company, and if the shareholder wants to participate in the General Meeting of Shareholders of the Company a certificate of share blocking shall also be filed in the Company. The above-mentioned certificates may be included in the same document. In each case, persons registered in the shareholders' register are considered as shareholders of the Company.

7. Minority Shareholders' Rights

The Company follows the provisions of articles 141, 142 and 143 of the Law 4548/2018 as these are incorporated in the Articles of Association.

8. Shareholders' rights and way of exercising

The Company has issued registered ordinary shares listed for trading on the Euronext Growth Milan market. The acquisition of shares of the Company automatically implies the acceptance of the Articles of Association and the legal decisions of the competent bodies. Each share provides equal rights according to the percentage of the share capital represented. Shareholders' liability is limited to the nominal value of their shares. In case of joint ownership of a share, co-owners exercise their rights solely by a joint representative thereof. The joint owners are equally and severally responsible for the fulfillment of the obligations arising from the common share.


Each share incorporates all the rights and obligations established by Law 4548/2018 and the Articles of Association, and in particular:

- the right of participation and vote in the General Meeting,
- the right to receive dividends from the profits of the Company,
- the right to the proceeds of liquidation or, respectively, of amortization of capital corresponding to the share, if so decided by the General Meeting. The General Meeting of the Shareholders of the Company reserves all of its rights during the liquidation,
- the right of preference in any increase of the Company's share capital in cash and the issue of new shares, and the right of preference in each issue of convertible bonds, unless the General Meeting decides to approve the increase,
- the right to receive a copy of the financial statements and the reports of the auditors and the Board
 of the Company,
- the above-mentioned rights of minority shareholders.



Annual Report of the Board of Directors for the year from January 1, 2022 to December 31, 2022 (Amounts in Euro, unless stated otherwise)

This Corporate Governance Statement (Declaration) contains all necessary information pursuant to the law, constitutes part of the Annual Report of the Board of the Company and is incorporated unchanged in it.





INDEPENDENT AUDITOR'S REPORT



This audit report and the financial statements that are referred to herein have been translated into English from the original documents prepared in the Greek language. The audit report has been issued in the Greek language with respect to the Greek language financial statements. In the event that differences exist between the translated audit report and financial statements and the original Greek language audit report and financial statements, the respective Greek language documents will prevail.

Independent auditor's report

To the Shareholders of NEUROSOFT SOFTWARE PRODUCTION S.A.

Report on the audit of the company and consolidated financial statements

Our opinion

We have audited the accompanying company and consolidated financial statements of NEUROSOFT SOFTWARE PRODUCTION S.A. (the "Company" and "Group" respectively) which comprise the company and consolidated statement of financial position as of 31 December 2022, the company and consolidated statements of comprehensive income, changes in equity and cash flow statements for the year then ended, and notes to the company and consolidated financial statements, including a summary of significant accounting policies.

In our opinion, the company and consolidated financial statements present fairly, in all material respects the company and consolidated financial position of the Company and the Group as at 31 December 2022, their company and consolidated financial performance and their company and consolidated cash flows for the year then ended in accordance with International Financial Reporting Standards, as adopted by the European Union and comply with the statutory requirements of Law 4548/2018.

Basis for opinion

We conducted our audit in accordance with International Standards on Auditing ("ISAs"), as they have been transposed into Greek Law. Our responsibilities under those standards are further described in the "Auditor's responsibilities for the audit of the company and consolidated financial statements" section of our report.

We believe that the audit evidence we have obtained is sufficient and appropriate to provide a basis for our opinion.

Independence

During our audit we remained independent of the Company and the Group in accordance with the International Ethics Standards Board for Accountants' Code of Ethics for Professional Accountants (the "IESBA Code") that has been transposed into Greek Law, and the ethical requirements of Law 4449/2017, that are relevant to the audit of the company and consolidated financial statements in Greece. We have fulfilled our other ethical responsibilities in accordance with Law 4449/2017, and the requirements of the IESBA Code.

Other Information

The members of the Board of Directors are responsible for the Other Information. The Other Information is the Board of Directors Report (but does not include the financial statements and our auditor's report thereon), which we obtained prior to the date of this auditor's report.

Our opinion on the company and consolidated financial statements does not cover the Other Information and except to the extent otherwise explicitly stated in this section of our Report, we do not express an audit opinion or other form of assurance thereon.

In connection with our audit of the company and consolidated financial statements, our responsibility is to read the Other Information identified above and, in doing so, consider whether the Other Information is materially inconsistent with the company and consolidated financial statements or our knowledge obtained in the audit, or otherwise appears to be materially misstated.

With respect to the Board of Directors Report, we considered whether the Board of Directors Report includes the disclosures required by Law 4548/2018.

Based on the work undertaken in the course of our audit, in our opinion:

- The information given in the Board of Directors' Report for the year ended at 31 December 2022 is consistent with the company and consolidated financial statements,
- The Board of Directors' Report has been prepared in accordance with the legal requirements of articles 150 and 153 of Law 4548/2018.

In addition, in light of the knowledge and understanding of the Company and Group and their environment obtained in the course of the audit, we are required to report if we have identified material misstatements in the Board of Directors' Report. We have nothing to report in this respect.

Responsibilities of Board of Directors and those charged with governance for the company and consolidated financial statements

The Board of Directors is responsible for the preparation and fair presentation of the company and consolidated financial statements in accordance with International Financial Reporting Standards, as adopted by the European Union and comply with the requirements of Law 4548/2018, and for such internal control as the Board of Directors determines is necessary to enable the preparation of separate and consolidated financial statements that are free from material misstatement, whether due to fraud or error.

In preparing the company and consolidated financial statements, the Board of Directors is responsible for assessing the Company's and Group's ability to continue as a going concern, disclosing, as applicable, matters related to going concern and using the going concern basis of accounting unless Board of Directors either intends to liquidate the Company and Group or to cease operations, or has no realistic alternative but to do so.

Those charged with governance are responsible for overseeing the Company's and Group's financial reporting process.

Auditor's responsibilities for the audit of the company and consolidated financial statements

Our objectives are to obtain reasonable assurance about whether the company and consolidated financial statements as a whole are free from material misstatement, whether due to fraud or error, and to issue an auditor's report that includes our opinion. Reasonable assurance is a high level of assurance, but is not a guarantee that an audit conducted in accordance with ISAs will always detect a material misstatement when it exists. Misstatements can arise from fraud or error and are considered material if, individually or in the aggregate, they could reasonably be expected to influence the economic decisions of users taken on the basis of these separate and consolidated financial statements.

As part of an audit in accordance with ISAs, we exercise professional judgment and maintain professional scepticism throughout the audit. We also:

- Identify and assess the risks of material misstatement of the separate and consolidated financial statements, whether due to fraud or error, design and perform audit procedures responsive to those risks, and obtain audit evidence that is sufficient and appropriate to provide a basis for our opinion. The risk of not detecting a material misstatement resulting from fraud is higher than for one resulting from error, as fraud may involve collusion, forgery, intentional omissions, misrepresentations, or the override of internal control.
- Obtain an understanding of internal control relevant to the audit in order to design audit procedures
 that are appropriate in the circumstances, but not for the purpose of expressing an opinion on the
 effectiveness of the Company's and Group's internal control.
- Evaluate the appropriateness of accounting policies used and the reasonableness of accounting estimates and related disclosures made by the Board of Directors.
- Conclude on the appropriateness of Board of Directors' use of the going concern basis of accounting and, based on the audit evidence obtained, whether a material uncertainty exists related to events or conditions that may cast significant doubt on the Company's and Group's ability to continue as a going concern. If we conclude that a material uncertainty exists, we are required to draw attention in our auditor's report to the related disclosures in the separate and consolidated financial statements or, if such disclosures are inadequate, to modify our opinion. Our conclusions are based on the audit evidence obtained up to the date of our auditor's report. However, future events or conditions may cause the Company and Group to cease to continue as a going concern.

- Evaluate the overall presentation, structure and content of the separate and consolidated financial statements, including the disclosures, and whether the separate and consolidated financial statements represent the underlying transactions and events in a manner that achieves fair presentation.
- Obtain sufficient appropriate audit evidence regarding the financial information of the entities or business activities within the Group to express an opinion on the consolidated financial statements.
 We are responsible for the direction, supervision and performance of the Company and Group audit.
 We remain solely responsible for our audit opinion.

We communicate with those charged with governance regarding, among other matters, the planned scope and timing of the audit and significant audit findings, including any significant deficiencies in internal control that we identify during our audit.

Report on other legal and regulatory requirements

With respect to the Board of Directors Report, the procedures we performed are described in the "Other Information" section of our report.



Athens, 11 April 2023

The Certified Auditor Accountant

PricewaterhouseCoopers S.A. Certified Auditors – Accountants 260, Kifissias Avenue 152 32 Halandri SOEL Reg. 113

Socrates Leptos -Bourgi SOEL Reg. No. 41541



ANNUAL CONSOLIDATED AND SEPARATE FINANCIAL STATEMENTS

According to International Financial Reporting Standards, as adopted by the European Union

for the year from 1 January to 31 December 2022



CONTENTS OF ANNUAL CONSOLIDATED AND SEPARATE FINANCIAL STATEMENTS

INDEF	PENDEN	NT AUDITOR'S REPORT	32
STAT	EMENT	OF FINANCIAL POSITION	40
STAT	EMENT	OF TOTAL COMPREHENSIVE INCOME	41
STAT	EMENT	OF CHANGES IN EQUITY	42
		STATEMENT	
		HE FINANCIAL STATEMENTS	
1.		al information	
2.	Summ	ary of significant accounting policies	45
	2.1	Basis of preparation of financial statements	
	2.2	New Standards, amendments to standards and interpretations	
	2.3	Basis of consolidation	
	2.4	Operating segments	
	2.5	Foreign currency translation	
	2.6	Property, plant and equipment	
	2.7	Leases	
	2.8	Intangible assets	
	2.9	Impairment of non-financial assets	
	2.10	Financial instruments	
	2.11	Inventories	
	2.12	Restricted cash	
	2.13	Cash and cash equivalents	
	2.14	Share capital and share premium	
	2.15	Borrowings	
	2.16	Current and deferred income tax	
	2.17	Employee benefits	
	2.17	Provisions and contingencies	
	2.19	Revenue recognition	
	2.19	Earnings/(loss) per share	
	2.20	Dividend distribution	
2			
3.		cial risk management	
	3.1 3.2		
	3.3	Capital management	
		Other risks	
4	3.4	Fair value estimation	
4. 5.		tant accounting estimates and judgementssegment information	
6.		rty, plant and equipment	
7.		of-use assets and Lease liabilities	
8.		gible assets	
9.	_	ment in subsidiaries	
		non - current assets	
		cories	
		receivables	
		current assets	





Annual Financial Statements for the year ended 31 December 2022

14.	Cash and cash equivalents	.74
	Share capital	
	Reserves	
	Borrowings	
	Deferred taxes	
19.	Employee benefit plans	.78
	Trade payables	
21.	Other tax liabilities	.80
22.	Other current liabilities	.80
23.	Expenses per category	.81
	Other income	
25.	Financial income / (expenses)	.82
	Payroll costs	
27.	Income tax expense	.83
28.	Earnings / Losses per share	.84
29.	Related parties	.85
30.	Audit fees	.86
31.	Contingencies	.86
32.	Subsequent events	.87



STATEMENT OF FINANCIAL POSITION

		GROUP		COMP	ANY
	Note	31.12.2022	31.12.2021	31.12.2022	31.12.2021
ASSETS					
Non-current assets					
Property, plant & equipment	6	359,464	396,068	359,464	396,068
Right-of-use assets	7	599,053	709,927	599,053	709,927
Intangible assets	8	705,406	821,584	705,406	821,584
Investments in subsidiaries	9	-	-	422,930	242,930
Other non - current assets	10	91,476	87,125	91,476	87,123
		1,755,399	2,014,703	2,178,329	2,257,632
Current assets	•				
Inventories	11	796,441	382,689	796,441	382,689
Trade receivables	12	6,651,399	4,468,969	6,647,479	4,437,328
Other current assets	13	842,482	793,975	811,338	874,044
Restricted cash	-	-	182	-	182
Cash and cash equivalents	14	3,808,313	1,676,697	3,749,981	1,647,393
		12,098,635	7,322,510	12,005,239	7,341,636
Total assets		13,854,034	9,337,213	14,183,568	9,599,268
EQUITY					
Share capital	15	3,965,612	3,965,612	3,965,612	3,965,612
Share premium	-	600,000	600,000	600,000	600,000
Reserves	16	445,832	377,638	445,832	377,638
Retained earnings	-	331,538	(877,935)	708,286	(589,265)
Total equity		5,342,983	4,065,315	5,719,730	4,353,985
LIABILITIES					
Non-current liabilities					
Borrowings	17	206,149	297,770	206,149	297,770
Lease liabilities	7	272,609	395,913	272,609	395,913
Deferred tax liabilities	18	104,418	165,683	104,418	165,683
Employee benefit plans	19	66,383	49,865	66,383	49,865
Other non-current liabilities	-	-	68,265	-	68,265
		649,559	977,496	649,558	977,496
Current liabilities	•	· · · · · · · · · · · · · · · · · · ·		<u> </u>	<u> </u>
Trade payables	20	4,151,089	1,898,383	4,154,309	1,901,603
Borrowings	17	91,621	191,622	91,621	191,622
Lease liabilities	7	357,521	341,335	357,521	341,335
Income tax liabilities	20	424,279	54,336	424,279	54,336
Other tax liabilities	21	1,389,694	680,424	1,391,230	679,178
Other current liabilities	22	1,447,289	1,128,303	1,395,321	1,099,715
		7,861,492	4,294,402	7,814,281	4,267,788
Total liabilities		8,511,051	5,271,898	8,463,839	5,245,284
Total equity and liabilities	_	13,854,034	9,337,213	14,183,568	9,599,268

STATEMENT OF TOTAL COMPREHENSIVE INCOME

		GROUP		COMPANY	
		01.01.2022	01.01.2021	01.01.2022	01.01.2021
	Note	- 31.12.2022	- 31.12.2021	- 31.12.2022	- 31.12.2021
Revenue	5	23,012,051	15,761,441	22,921,916	15,388,817
Cost of sales	23	(17,723,057)	(12,237,718)	(17,640,065)	(11,981,322)
Gross profit		5,288,994	3,523,723	5,281,851	3,407,495
Distribution expenses	23	(1,365,258)	(1,131,051)	(1,356,636)	(1,104,412)
Administrative expenses	23	(2,392,651)	(2,120,721)	(2,376,483)	(2,070,773)
Gain from disposal of subsidiaries	9	-	281,132	-	148,737
Other income	24	253,156	315,929	253,156	317,929
Other gain / (losses)	-	(115,842)	27,553	(46,549)	33,857
Operating Profit / (Loss)		1,668,400	896,566	1,755,338	732,833
Finance income	25	51	98	51	98
Finance expenses	25	(84,502)	(97,951)	(83,363)	(91,942)
Profit / (Loss) before income tax		1,583,948	798,713	1,672,026	640,989
Income tax	27	(308,150)	98,971	(308,150)	98,971
Profit/(Loss) after tax		1,275,798	897,684	1,363,876	739,959
Other comprehensive income Items that will not be reclassified to profit or loss:					
Actuarial gains	19	2,395	31,710	2,395	31,710
Related tax	27	(527)	(5,939)	(527)	(5,939)
Total items that will not be				<u> </u>	
reclassified to profit or loss		1,868	25,771	1,868	25,771
Items that may be reclassified subsequently to profit or loss: Exchange differences on translation of foreign operations			4,365		
Total items that may be reclassified to profit or loss			4,365		
Other comprehensive income /		1 040	20 124	1 949	25 774
(loss) for the period, net of tax		1,868	30,136	1,868	25,771
Total comprehensive income / (loss)		1,277,666	927,820	1,365,744	765,731
Profit / (Loss) for the period attributable to:					
Equity holders of the parent		1,275,798	897,684	1,363,876	739,959
Equity holders of the parent		1,275,798	897,684	1,363,876	739,959
		.,,,,,,,			
Total comprehensive income / (loss)					
Equity holders of the parent		1,277,666	927,820	1,365,744	765,731
		1,277,666	927,820	1,365,744	765,731
Total weighted number of ordinary shares Adjusted weighted average number		25,584,594	25,584,594	25,584,594	25,584,594
of ordinary shares		25,584,594	25,584,594	25,584,594	25,584,594
Profit per share (basic and diluted)	28	0.0499	0.0351	0.0533	0.0289



STATEMENT OF CHANGES IN EQUITY

NEUROSOft

GROUP						
Note	Share capital	Share premium	Reserves	Retained earnings	Total	Total equity
1 January 2021	8,954,608	600,000	373,273	(6,790,387)	3,137,495	3,137,495
Net profit for the year	-	-	-	897,684	897,684	897,684
Other comprehensive income	-	-	4,365	25,771	30,136	30,136
Total comprehensive income for the year (net of tax)	-	-	4,365	923,455	927,820	927,820
Share capital decrease by setting off accumulated losses 15	(4,988,996)	-	-	4,988,996	-	-
31 December 2021	3,965,612	600,000	377,638	(877,935)	4,065,315	4,065,315
1 January 2022	3,965,612	600,000	377,638	(877,935)	4,065,315	4,065,315
Net profit for the year	-	-	-	1,275,798	1,275,798	1,275,798
Other comprehensive income	-	-	-	1,868	1,868	1,868
Total comprehensive income for the year (net of tax)			-	1,277,666	1,277,666	1,277,666
Legal reserve	-	-	68,194	(68,194)	-	-
31 December 2022	3,965,612	600,000	445,832	331,538	5,342,983	5,342,983

COMPANY

Note	Share capital	Share premium	Reserves	Retained earnings	Total
					3,412,076
	-	-	-	, , , , ,	739,959
	_	-	-	•	25,771
_					
	_	_	_	765,731	765,731
-	-		_		<u>, </u>
9	-	-	-	176,179	176,179
	(4,988,996)	-	-	4,988,996	-
_	3,965,612	600,000	377,638	(589,265)	4,353,985
_					
	3,965,612	600,000	377,638	(589, 265)	4,353,985
	-	-	-	1,363,876	1,363,876
_	-		<u>-</u>	1,868	1,868
_	-		-	1,365,744	1,365,744
_	-		68,194	(68,194)	-
_	3,965,612	600,000	445,832	708,286	5,719,730
	Note	8,954,608	8,954,608 600,000 9 (4,988,996) 3,965,612 600,000	8,954,608 600,000 377,638	Note Share capital Share premium Reserves earnings 8,954,608 600,000 377,638 (6,520,170) - - - 739,959 25,771 - 25,771 9 - - 765,731 9 - - 176,179 (4,988,996) - - 4,988,996 3,965,612 600,000 377,638 (589,265) - - - 1,363,876 - - - 1,368 - - - 1,365,744 - - - 68,194 (68,194)



Annual Financial Statements for the year ended 31 December 2022 (All amounts in Euro, unless stated otherwise)

CASH FLOW STATEMENT

		GROUP		COMPANY		
	Note	01.01.2022 - 31.12.2022	01.01.2021 - 31.12.2021	01.01.2022 - 31.12.2022	01.01.2021 - 31.12.2021	
Operating activities						
Profit before tax		1,583,948	798,713	1,672,026	640,989	
Adjustments for:						
Depreciation and amortization	6,7,8	1,218,737	1,461,952	1,218,737	1,314,176	
Provisions for doubtful debts	12	89,178	(204, 422)	89,178	(4.40. 737)	
Gain from disposal of subsidiary		20. 770	(281,132)	- 20. 779	(148,737)	
Employee benefit plans		39,778	32,737	39,778	30,778	
Gain from government grants Net finance expenses	25	84,451	(74,089) 97,853	83,312	(74,089) 91,844	
Reversal of provisions for legal cases	23	-	(13,900)	03,312	(13,900)	
Gain from rent conscession	7	_	(22,991)		(22,991)	
Gain on early termination of leases	•	(1,386)	(22,771)	(1,386)	(22,771)	
Other movements relating to leases		8,943	3,225	8,943	3,225	
Changes in working capital:		0,7.0	3,223	5,7.5	5,225	
Increase in inventories		(413,752)	(235,205)	(413,752)	(235,205)	
Increase in receivables		(2,324,335)	(490,747)	(2,420,844)	(530,663)	
(Decrease) / increase in payables		3,198,871	(37,207)	3,178,273	172,255	
Payment for staff indemnity	20	(20,865)	(26,672)	(20,865)	(26,672)	
Less:						
Interest and other finance expenses paid		(82,841)	(103,808)	(81,702)	(97,799)	
Net cash flows generated from operating activities		3,380,727	1,108,728	3,351,700	1,103,213	
Investing activities						
Proceeds from sale of subsidiary		-	482,060	-	482,060	
Purchase of property, plant and equipment and intangible assets	6.7	(682,085)	(268,789)	(682,085)	(268,789)	
Interest received		51	98	51	98	
Net cash flows (used in)/ generated investing activities		(682,034)	213,369	(682,034)	213,369	
Financing activities						
Proceeds from borrowings		400,000	-	400,000	-	
Repayments of borrowings		(591,621)	(271,622)	(591,621)	(271,622)	
Repayment of lease liabilities		(375,457)	(387,469)	(375,457)	(387,469)	
Net cash flows used in financing activities		(567,078)	(659,091)	(567,078)	(659,091)	
Net increase in cash and cash		2.424.445		2.400.500		
equivalents		2,131,615	663,006	2,102,588	657,490	
Cash and cash equivalents at beginning of year	14	1,676,697	1,009,325	1,647,393	989,903	
Effects of exchange rate changes on cash and cash equivalents		-	4,365	-	-	
Cash and cash equivalents at the end of the year	14	3,808,313	1,676,697	3,749,981	1,647,393	





NOTES TO THE FINANCIAL STATEMENTS

1. General information

Neurosoft Software Production Societe Anonyme (the "Company") is a société anonyme incorporated and domiciled in Greece, at 466, Irakliou Ave. & Kiprou, 141 22 Iraklio Attica, whose shares are publicly traded on the Euronext Growth Milan market multilateral trading facility. The duration of the Company according to its Articles of Association is 100 years from the date of its incorporation with a possible extension upon approval of the Shareholders' General Meeting.

Neurosoft is a fully integrated ICT company with System Integration and Information Security capabilities. The business areas covered by Neurosoft are:

Cyber Security Operations: Provision of high-end Cyber Security solutions and services and development of innovative security products. In a world of viruses, malwares, and hacktivists, Neurosoft has compiled a suite of practical and technologically advanced tools and methods to significantly enhance the protection of your mission-critical data

Infrastructure & Cloud Operations: Design, implementation, operation and support of large-scale ICT infrastructure solutions for Operators of Critical Networks and Critical National Infrastructure Stakeholders. The vast experience in complex projects makes Neurosoft the ideal partner for any ICT infrastructure requirement

Field Services Operations: Neurosoft offers high-quality, on-site logistic and warehousing services with 200+ field service technicians, offering 40+ service points in Greece and Cyprus. Company's expertise includes but is not limited to Service Providers Networks and Enterprise Network and IT, including Preventive and Corrective maintenance activities.

The Group's financial statements are consolidated by OPAP S.A. (the "Parent Company").

These annual consolidated and separate financial statements for the year ended 31 December 2022 were approved by the Board of Directors of "Neurosoft S.A." on 11 April 2023, are subject to the final approval of the General Shareholders Meeting and are available on the Company's website www.neurosoft.gr, under the section "Investor Relations" and sub-section "Financial Reports".

Information on the Subsidiaries:

- (a) «Neurosoft Cyprus Ltd.», headquartered in Cyprus, in which the Company holds a stake of 100% of its share capital,
- (b) «Neurosoft Romania Srl.» headquartered in Romania, in which the Company held a stake of 95% indirectly through its subsidiary Neurosoft Cyprus Ltd and Mr. Paschalidis hold the remaining 5%.

2. Summary of significant accounting policies

2.1 Basis of preparation of financial statements

The main accounting principles applied for the preparation of these financial statements are presented below. These principles have been applied consistently for all the financial years presented, except if stated otherwise.

These separate and consolidated financial statements have been prepared accordance with International Financial Reporting Standards (IFRS) issued by the International Accounting Standards Board (IASB) as adopted by the European Union and interpretations issued by the IFRS Interpretations Committee (IFRS IC), applicable to companies reporting under IFRS and are effective as of 1 January 2022.



Annual Financial Statements for the year ended 31 December 2022 (All amounts in Euro, unless stated otherwise)

The separate and consolidated financial statements have been prepared under the historical cost and the going concern basis of accounting.

The preparation of the Financial Statements requires the use of accounting estimates and judgements. Although these estimates and judgements are based on Management's best knowledge of current events and actions, as well as historical experience, actual events may ultimately differ from those estimates. The areas involving a higher degree of judgment or complexity, or areas where assumptions and estimates are significant to the financial statements are disclosed in Note 4.

2.2 New Standards, amendments to standards and interpretations

New standards, amendments to standards and interpretations

Certain new standards, amendments to standards and interpretations have been issued that are mandatory for years beginning on or after 1 January 2022. The Group's evaluation of the effect of these new standards, amendments to standards and interpretations is as follows:

Standards and Interpretations effective for the current financial year

IFRS 16 (Amendment) 'Covid-19-Related Rent Concessions'

The amendment extends the application period of the practical expedient in relation to rent concessions by one year to cover rental concessions that reduce leases due only on or before 30 June 2022. IAS 16 (Amendment) 'Property, Plant and Equipment - Proceeds before Intended Use

The amendment prohibits an entity from deducting from the cost of an item of PP&E any proceeds received from selling items produced while the entity is preparing the asset for its intended use. It also requires entities to separately disclose the amounts of proceeds and costs relating to such items produced that are not an output of the entity's ordinary activities.

IAS 37 (Amendment) 'Onerous Contracts - Cost of Fulfilling a Contract'

The amendment clarifies that 'costs to fulfil a contract' comprise the incremental costs of fulfilling that contract and an allocation of other costs that relate directly to fulfilling contracts. The amendment also clarifies that, before a separate provision for an onerous contract is established, an entity recognises any impairment loss that has occurred on assets used in fulfilling the contract, rather than on assets dedicated to that contract.

IFRS 3 (Amendment) 'Reference to the Conceptual Framework'

The amendment updated the standard to refer to the 2018 Conceptual Framework for Financial Reporting, in order to determine what constitutes an asset or a liability in a business combination. In addition, an exception was added for some types of liabilities and contingent liabilities acquired in a business combination. Finally, it is clarified that the acquirer should not recognise contingent assets, as defined in IAS 37, at the acquisition date.

Annual Improvements to IFRS Standards 2018-2020

IFRS 9 'Financial instruments'

The amendment addresses which fees should be included in the 10% test for derecognition of financial liabilities. Costs or fees could be paid to either third parties or the lender. Under the amendment, costs or fees paid to third parties will not be included in the 10% test.





IFRS 16 'Leases'

The amendment removed the illustration of payments from the lessor relating to leasehold improvements in Illustrative Example 13 of the standard in order to remove any potential confusion about the treatment of lease incentives.

IAS 41 'Agriculture'

The amendment has removed the requirement for entities to exclude cash flows for taxation when measuring fair value under IAS 41.

The Group and the Company have adopted the abovementioned amendments, which did not have a material impact on the consolidated and separate financial statements.

Standards and Interpretations effective for subsequent periods

The following standards and amendments to standards and interpretations have been issued by IASB but have not been applied in preparing these consolidated and separate financial Statements for the year ended 31 December 2022 as they are either not yet effective and/or have not yet been adopted by the European Union.

IFRS 17 'Insurance contracts' and Amendments to IFRS 17 (effective for annual periods beginning on or after 1 January 2023)

IFRS 17 has been issued in May 2017 and, along with the Amendments to IFRS 17 issued in June 2020, supersedes IFRS 4. IFRS 17 establishes principles for the recognition, measurement, presentation and disclosure of insurance contracts within the scope of the Standard and its objective is to ensure that an entity provides relevant information that faithfully represents those contracts. The new standard solves the comparison problems created by IFRS 4 by requiring all insurance contracts to be accounted for in a consistent manner. Insurance obligations will be accounted for using current values instead of historical cost. The adoption of the amendment is not expected to have any impact on the separate or consolidated Financial Statements.

IAS 1 (Amendments) 'Presentation of Financial Statements' and IFRS Practice Statement 2 'Disclosure of Accounting policies' (effective for annual periods beginning on or after 1 January 2023)

The amendments require companies to disclose their material accounting policy information and provide guidance on how to apply the concept of materiality to accounting policy disclosures. The adoption of the amendment is not expected to have any impact on the separate or consolidated Financial Statements.

IAS 8 (Amendments) 'Accounting policies, Changes in Accounting Estimates and Errors: Definition of Accounting Estimates' (effective for annual periods beginning on or after 1 January 2023)

The amendments clarify how companies should distinguish changes in accounting policies from changes in accounting estimates. The adoption of the amendment is not expected to have any impact on the separate or consolidated Financial Statements.

IAS 12 (Amendments) 'Deferred tax related to Assets and Liabilities arising from a Single Transaction' (effective for annual periods beginning on or after 1 January 2023)

The amendments require companies to recognise deferred tax on transactions that, on initial recognition, give rise to equal amounts of taxable and deductible temporary differences. This will typically apply to transactions such as leases for the lessee and decommissioning obligations. The Group and the Company are currently assessing the potential impact of adoption of this amendment on the Financial Statements, but do not expect this to be significant.





IFRS 17 (Amendment) 'Initial Application of IFRS 17 and IFRS 9 - Comparative Information' (effective for annual periods beginning on or after 1 January 2023)

The amendment is a transition option relating to comparative information about financial assets presented on initial application of IFRS 17. The amendment is aimed at helping entities to avoid temporary accounting mismatches between financial assets and insurance contract liabilities, and therefore improve the usefulness of comparative information for users of financial statements. The adoption of the amendment is not expected to have an impact on the separate or consolidated Financial Statements.

IAS 1 'Presentation of Financial Statements' (Amendments) (effective for annual periods beginning on or after 1 January 2024)

2020 Amendment 'Classification of liabilities as current or non-current'

The amendment clarifies that liabilities are classified as either current or non-current depending on the rights that exist at the end of the reporting period. Classification is unaffected by the expectations of the entity or events after the reporting date. The amendment also clarifies what IAS 1 means when it refers to the 'settlement' of a liability. The amendment has not yet been endorsed by the EU.

• 2022 Amendments 'Non-current liabilities with covenants'

The new amendments clarify that if the right to defer settlement is subject to the entity complying with specified conditions (covenants), this amendment will only apply to conditions that exist when compliance is measured on or before the reporting date. Additionally, the amendments aim to improve the information an entity provides when its right to defer settlement of a liability is subject to compliance with covenants within twelve months after the reporting period.

The 2022 amendments changed the effective date of the 2020 amendments. As a result, the 2020 and 2022 amendments are effective for annual reporting periods beginning on or after 1 January 2024 and should be applied retrospectively in accordance with IAS 8. As a result of aligning the effective dates, the 2022 amendments override the 2020 amendments when they both become effective in 2024. The amendments have not yet been endorsed by the EU.

The Group and the Company are currently assessing the potential impact of adoption of this amendment on the Financial Statements.

IFRS 16 (Amendment) 'Lease Liability in a Sale and Leaseback' (effective for annual periods beginning on or after 1 January 2024)

The amendment clarifies how an entity accounts for a sale and leaseback after the date of the transaction. Sale and leaseback transactions where some or all the lease payments are variable lease payments that do not depend on an index or rate are most likely to be impacted. An entity applies the requirements retrospectively back to sale and leaseback transactions that were entered into after the date when the entity initially applied IFRS 16. The amendment has not yet been endorsed by the EU. The adoption of the amendment is not expected to have an impact on the separate or consolidated Financial Statements.

2.3 Basis of consolidation

(a) Subsidiaries

The consolidated financial statements are comprised of the financial statements of the Company and all subsidiaries controlled by the Company directly or indirectly. Control exists when the Group is exposed to, or has rights to variable returns from its involvement with the entity and has the ability to affect those returns through its power over the entity. Subsidiaries are fully consolidated from the date on which control is transferred to the Group and are deconsolidated from the date on which control ceases.



Annual Financial Statements for the year ended 31 December 2022 (All amounts in Euro, unless stated otherwise)

The Group applies the acquisition method to account for business combinations. The consideration transferred for the acquisition of a subsidiary is the fair values of the assets transferred, the liabilities incurred and the equity interests issued by the Group. The consideration transferred includes the fair value of any asset or liability resulting from a contingent consideration arrangement. Identifiable assets acquired and liabilities and contingent liabilities assumed in a business combination are measured initially at their fair values at the acquisition date. For each business combination, the acquirer measures the non-controlling interest in the acquiree either at fair value or at the proportionate share of the acquiree's identifiable net assets. Acquisition costs are expensed as incurred.

When the Group acquires a business, it assesses the financial assets and liabilities assumed for appropriate classification and designation in accordance with the contractual terms, economic circumstances and pertinent conditions as at the acquisition date. If the business combination is achieved in stages, the acquisition date carrying value of the acquirer's previously held equity interest in the acquiree is remeasured to fair value at the acquisition date through profit or loss. Any contingent consideration to be transferred by the acquirer is recognized at fair value at the acquisition date. Subsequent changes to the fair value of the contingent consideration are recognized in accordance with IFRS 9 either in profit or loss or as a change to other comprehensive income. Contingent consideration that is classified as equity is not remeasured, and its subsequent settlement is accounted for within equity.

The financial statements of the subsidiaries are prepared as of the same reporting period as the parent company, using consistent accounting policies. All intercompany balances, transactions and any intercompany profit or loss are eliminated in the consolidated financial statements.

(b) Changes in ownership interests in subsidiaries without loss of control

Transactions with non-controlling interests that do not result in change of control are accounted for as equity transactions. The difference between fair value of any consideration paid and the relevant share acquired of the carrying value of net assets of the subsidiary is recorded in equity. Gains or losses on disposals to non-controlling interest are also recorded in equity.

(c) Disposal of / loss of control over subsidiary

When the Group disposes of or ceases to have control or any retained interest in the subsidiary it is remeasured to its fair value at the date of disposal or when control is lost, with the change in carrying amount recognized in profit or loss. The fair value is the initial carrying amount for the purposes of subsequently accounting for the retained interest as an associate or financial asset. In addition, any amounts previously recognized in other comprehensive income in respect of that subsidiary are reclassified to profit or loss.

Investments in subsidiaries in the separate financial statements are accounted for at cost adjusted for any impairment where necessary.

2.4 Operating segments

Operating segments are determined based on the Group's business activities, in line with the review performed by the Group's Chief Operating Decision Makers. The reportable segments are determined using the quantitative thresholds required by IFRS 8. Information for operating segments that do not constitute reportable segments is combined and disclosed in the "Other" category. The accounting policies of the segments are the same with those followed for the preparation of the financial statements. The Group's key operating segments are disclosed in Note 5.





2.5 Foreign currency translation

(a) Functional and presentation currency

Items included in the financial statements of each of the Group's entities are measured using the currency of the primary economic environment in which the entity operates (the "functional currency"). The consolidated financial statements are presented in Euro, which is the Company's functional and presentation currency.

(b) Transactions and balances

Transactions in foreign currencies are translated into the functional currency at the exchange rates prevailing at the date of the transaction. Foreign exchange gains and losses resulting from the settlement of such transactions during the fiscal year and from the translation of monetary items into foreign exchange at current rates applicable on the balance sheet date are recorded in the statement of comprehensive income under other income / (expenses).

(c) Group companies

The results and financial position of all group entities (none of which has the currency of a hyperinflationary economy) that have a functional currency different from the presentation currency are translated into the presentation currency as follows:

- i) The assets and liabilities are converted using the rates in effect at the balance sheet date;
- ii) The income and expenses are converted using the average rates of the period (except if the average rate is not the reasonable approach of the accumulated impact of the rates in effect at the dates of the transactions, in which case income and expenses are converted using the rates in effect at the dates of the transactions) and
- iii) Any differences arising from this process are posted under other comprehensive income and are transferred to the statement of comprehensive income upon disposal of these companies.

Currency translation differences arising from the conversion of the net investment in a foreign company are posted under Other Comprehensive Income. Upon disposal of a foreign company in part or in whole, accumulated exchange differences are transferred to the statement of comprehensive income of the period as profit or loss resulting from the sale.

Gains and changes to fair value from the acquisition of foreign companies are deemed to be assets and liabilities of the foreign company and are measured at the currency rate applicable on the balance sheet date. The resulting foreign exchange differences are recorded in other comprehensive income.

2.6 Property, plant and equipment

Property, plant and equipment are presented in the financial statements at historical cost less accumulated depreciation and any impairments (note 2.9). Acquisition cost consists of the purchase price, including any import duties and non-refundable purchase taxes, and any costs necessary to make the asset operational and ready for its intended use.

Subsequent costs are included in the asset's carrying amount or recognized as a separate asset, as appropriate, only when it is probable that future economic benefits associated with the asset will flow to the Group and the cost of the item can be measured reliably. The repair and maintenance cost is presented as an expense in the profit and loss when incurred.





Depreciation of other PPE is calculated using the straight-line method over their estimated useful life as follows:

Classification	Useful lives
- Buildings	10-12 years
- Machinery	5 years
- Motor Vehicles	6-7 years
- Furniture and other equipment	3-5 years

The residual values and useful lives of tangible assets are subject to review at each balance sheet date. When the carrying values of tangible assets exceed their recoverable amount, the difference (impairment) is immediately recognized in the statement of comprehensive income as an expense (note 2.9).

Assets up to a value of €1,500 fully depreciated during the year they are acquired.

Upon the sale of PPE, any difference between the proceeds and their net book value is recorded as gain or loss in the statement of comprehensive income.

2.7 Leases

The Group and the Company as a lessee

The Group and the Company assess at contract inception whether a contract is, or contains, a lease. A contract is, or contains, a lease if the contract conveys the right to control the use of an identified asset for a period of time in exchange for consideration.

The Group and the Company apply a single recognition and measurement approach for all leases (including short-term leases and leases of low-value assets). The Group and the Company recognize lease liabilities to make lease payments and right-of-use assets representing the right to use the underlying assets.

i) Right-of-use assets

The Group and the Company recognize right-of-use assets at the commencement date of the lease (i.e., the date the underlying asset is available for use). Right-of-use assets are measured at cost, less any accumulated depreciation and impairment losses and adjusted for any remeasurement of lease liabilities. The cost of right-of-use assets includes the amount of lease liabilities recognized, initial direct costs incurred, and lease payments made at or before the commencement date less any lease incentives received.

Right-of-use assets are depreciated on a straight-line basis over the shorter of the lease term and the estimated useful life of the assets. If ownership of the leased asset is transferred to the Group or the Company at the end of the lease term or its cost reflects the exercise of a purchase option, depreciation is calculated using the estimated useful life of the asset. The depreciation starts at the commencement date of the lease.

The right-of-use assets are presented as a separate line in the consolidated and separate statement of financial position.

The right-of-use assets are also subject to impairment, as described in note 2.9.

Variable rents that do not depend on an index or rate are not included in the measurement of the lease liability and the right-of-use asset. The related payments are recognized as an expense in the statement of comprehensive income in the period in which the event or condition that triggers those payments occurs.



Annual Financial Statements for the year ended 31 December 2022 (All amounts in Euro, unless stated otherwise)

ii) Lease liabilities

At the commencement date of the lease, the Group and the Company recognize lease liabilities measured at the present value of lease payments that are not paid at that date. The lease payments will be discounted using the interest rate implicit in the lease, if that rate can be readily determined. Otherwise, the Group and the Company will use the incremental borrowing rate.

At the commencement date of the lease period, the lease payments included in the measurement of the lease liability comprise the following payments for the right to use the underlying asset during the lease term that are not paid at the commencement date of the lease period:

- fixed lease payments (including in-substance fixed payments), less any lease incentives;
- variable lease payments that depend on an index or rate, initially measured using the index or rate at the commencement date;
- the amount expected to be paid by the lessee under the residual value guarantees;
- the exercise price of purchase options, if the lessee is reasonably certain to exercise the options; and
- payments of penalties for terminating the lease, if the lease term reflects the exercise of an option to terminate the lease.

Variable lease payments that do not depend on an index or a rate are not included in the measurement of the lease liability.

In calculating the present value of lease payments, the Group and the Company use the incremental borrowing rate because the interest rate implicit in the lease is not readily determinable.

The lease liability is subsequently measured by increasing the carrying amount to reflect interest on the lease liability (using the effective interest method) and by reducing the carrying amount to reflect the lease payments made. The Group and the Company remeasure the lease liability (and makes a corresponding adjustment to the related right-of-use asset) whenever:

- the lease term has changed or there is a change in the assessment of exercise of a purchase option, in which case the lease liability is remeasured by discounting the revised lease payments using a revised discount rate.
- the lease payments change due to changes in an index or rate or a change in expected payment under a guaranteed residual value, in which cases the lease liability is measured by discounting the revised lease payments using the initial discount rate.
- a lease contract is modified and the lease modification is not accounted for as a separate lease, in which
 case, the lease liability is remeasured by discounting the revised lease payments using a revised discount
 rate.

Lease liabilities are presented as a separate line in the consolidated and separate statement of financial position.

Interest on the lease liability is allocated during the lease term in such a manner so that the amount produces a constant periodic rate of interest on the remaining balance of the lease liability.

After the commencement date of the lease period, the Group and the Company recognise in Statement of Total Comprehensive Income (unless the costs are included in the carrying amount of another asset applying other applicable Standards) both:

- (a) interest on the lease liability; and
- (b) variable lease payments not included in the measurement of the lease liability in the period in which the event or condition that triggers those payments occurs.

NEUROSOft

NEUROSOFT S.A.

Annual Financial Statements for the year ended 31 December 2022 (All amounts in Euro, unless stated otherwise)

2.8 Intangible assets

Intangible assets include costs of purchased and internally generated software.

An intangible asset is initially recognized at cost. Following initial recognition, intangible assets are measured at cost less accumulated amortization and any accumulated impairment loss.

Amortization is calculated based on the straight-line method over the estimated useful life of the asset.

The gain or loss arising on the disposal of an acquired intangible asset is determined as the difference between the sale proceeds and the carrying value of the asset and is recognized in the statement of comprehensive income.

Purchased intangible assets

Purchased intangible assets acquired separately are capitalised on the basis of the costs incurred to acquire and bring the specific software into use, while those acquired from a business combination are capitalised at fair value on the date of acquisition.

Research and development costs

Research costs and costs associated with maintaining computer software are recognized as an expense as incurred. Development expenditure is mainly incurred for developing software. Costs incurred for the development of an individual project are recognised as an intangible asset only when the following criteria IAS 38 "Intangible Assets" are met:

- it is technically feasible to complete the software product so that it will be available for use;
- management intends to complete the software product and use or sell it;
- there is an ability to use or sell the software product;
- it can be demonstrated how the software product will generate probable future economic benefits;
- adequate technical, financial and other resources to complete the development and use or sell the software product are available; and
- the expenditure attributable to the software product during its development can be reliably measured.

Directly attributable costs that are capitalized as part of the internally generated software include costs such as payroll, materials and services used and any other expenditure directly incurred in developing computer software and in bringing the software into its intended use.

Following initial recognition, development expenditure is carried at cost until the asset is ready for its intended use at which time all costs incurred for that asset are transferred to intangible assets or machinery and are amortised over their average useful lives.

Intangible assets with finite useful lives are being amortised using the straight-line method over their estimated useful lives. The useful lives and residual values of intangible assets are reassessed on an annual basis. Amortisation periods for intangible assets with finite useful lives vary in accordance with the conditions in the relevant industries, but are subject to the following maximum limits:

Classification of Intangible asset	Years
Software & Software development cost	5

2.9 Impairment of non-financial assets

Assets with an indefinite useful life, such as goodwill, are not amortized and are subject to impairment testing on an annual basis, or when certain events or changes to the circumstances suggest that their carrying value may not be recoverable. Assets that are depreciated are subject to impairment testing when





indications exist that their book value is not recoverable. Impairment loss is recognized for the amount by which the fixed asset's carrying value exceeds its recoverable value. The recoverable amount of an asset is the higher of its fair value less costs of disposal and its value- in- use. Any non-financial assets, other than goodwill, which have been impaired in prior financial years, are reassessed for possible impairment reversal on each balance sheet date.

2.10 Financial instruments

A financial instrument is any contract that gives rise to a financial asset of one entity and a financial liability or equity instrument of another entity.

Financial assets

i) Initial recognition of financial assets

The Group and the Company classify its financial as financial assets measured at amortized cost.

The classification of financial assets at initial recognition depends on the contractual cash flow of the financial assets and the business model within which the financial asset is held.

With the exception of trade receivables that do not contain a significant financing component or for which the Group and the Company has applied the practical expedient, the Group and the Company initially measures a financial asset at its fair value plus transaction costs, in the case of a financial asset that is not measured at fair value through profit or loss. Trade receivables that do not contain a significant financing component or for which the Group and the Company has applied the practical expedient are measured at the transaction price as determined by IFRS 15.

In order for a financial asset to be classified and measured at amortised cost it needs to give rise to cash flows that are solely payments of principal and interest on the principal amount outstanding. This assessment is referred to as the 'solely payments of principal and interest' (SPPI) test and is performed at an instrument level.

The Group's business model for managing financial assets refers to how the Group manages its financial assets in order to generate cash flows. The business model determines whether cash flows will result from collecting contractual cash flows, selling the financial assets, or both.

Purchases or sales of financial assets that require delivery of assets within a time frame established by regulation or convention in the market place (regular way trades) are recognised on the trade date, i.e., the date that the Group commits to purchase or sell the asset.

ii) Subsequent measurement of financial assets

Financial assets at amortised cost

The Group and the Company measures financial assets at amortised cost if both of the following conditions are met:

- The financial asset is held within a business model with the objective to hold financial assets in order to collect contractual cash flows and
- The contractual terms of the financial asset give rise on specified dates to cash flows that are solely payments of principal and interest on the principal amount outstanding.

Financial assets at amortised cost are subsequently measured using the effective interest (EIR) method and are subject to impairment. Gains and losses are recognised in profit or loss when the asset is derecognised, modified or impaired.

The Group's and the Company's financial assets at amortised cost include trade and other receivables.



Annual Financial Statements for the year ended 31 December 2022 (All amounts in Euro, unless stated otherwise)

iii) Derecognition of financial assets

A financial asset (or, where applicable a part of a financial asset or part of a group of similar financial assets) is derecognised when:

- The rights to receive cash flows from the asset have expired; Or
- The Group and the Company has transferred its rights to receive cash flows from the asset or has assumed an obligation to pay the received cash flows in full without material delay to a third party under a 'pass-through' arrangement; and either (a) the Group has transferred substantially all the risks and rewards of the asset, or (b) the Group has neither transferred nor retained substantially all the risks and rewards of the asset, but has transferred control of the asset.

The Group and the Company transfers a financial asset if, and only if, it either:

- transfers the contractual rights to receive the cash flows of the financial asset; Or
- retains the contractual rights to receive the cash flows of the financial asset but assumes a contractual obligation to pay the cash flows to one or more recipients in an arrangement.

When the Group and the Company transfers a financial asset, it shall evaluate the extent to which retains the risks and rewards of ownership of the financial asset.

In this case:

- if the Group and the Company transfers substantially all the risks and rewards of ownership of the financial asset, the entity shall derecognise the financial asset and recognise separately as assets or liabilities any rights and obligations created or retained in the transfer.
- if the Group and the Company retains substantially all the risks and rewards of ownership of the financial asset, the Group shall continue to recognise the financial asset.
- if the Group and the Company neither transfers nor retains substantially all the risks and rewards of ownership of the financial asset, shall determine whether it has retained control of the financial asset. In this case:
- (i) if the Group and the Company has not retained control, it shall derecognise the financial asset and recognise separately as assets or liabilities any rights and obligations created or retained in the transfer.
- (ii) if the Group and the Company has retained control, it shall continue to recognise the financial asset to the extent of its continuing involvement in the financial asset.

iv) Impairment of financial assets

The Group and the Company assess at each reporting date, whether a financial asset or group of financial assets is impaired and recognize, if necessary, an allowance for Expected Credit Losses (ECLs) for all debt instruments not held at fair value through profit or loss. ECLs are based on the difference between the contractual cash flows due in accordance with the contract and all the cash flows that the Group expects to receive, discounted at an approximation of the original effective interest rate.

ECLs are recognized in two stages. For credit exposures for which there has not been a significant increase in credit risk since initial recognition, ECLs are provided for credit losses that result from default events that are possible within the next 12 months (a 12-month ECL). For those credit exposures for which there has been a significant increase in credit risk since initial recognition, a loss allowance is required for credit losses expected over the remaining life of the exposure, irrespective of the timing of the default (a lifetime ECL).



Annual Financial Statements for the year ended 31 December 2022 (All amounts in Euro, unless stated otherwise)

For trade receivables and contract assets the Group and the Company apply a simplified approach in calculating ECLs. Therefore, the Group and the Company do not track changes in credit risk, but instead recognize a loss allowance based on lifetime ECLs at each reporting date.

To measure the expected credit losses, trade receivables have been grouped based on shared credit risk characteristics and the days past due.

The expected credit loss in relation to contract assets, is measured based on the expected early contract termination rate, the penalty for early termination and its collectability rate.

For all other Group's and the Company's financial assets at amortized cost, the general approach is applied.

Financial liabilities

i) Initial recognition and subsequent measurement of financial liabilities

All financial liabilities are recognized initially at fair value and, in the case of loans and borrowings and payables, net of directly attributable transaction costs. For the purpose of subsequent measurement, financial liabilities are classified as financial liabilities at amortised cost.

ii) Derecognition of financial liabilities

A financial liability is derecognised when the obligation under the liability is discharged or cancelled or expires. When an existing financial liability is replaced by another from the same lender on substantially different terms, or the terms of an existing liability are substantially modified, such an exchange or modification is treated as the de-recognition of the original liability and the recognition of a new liability. The difference in the respective carrying amounts is recognised in the statement of comprehensive income.

Offsetting of financial instruments

Financial assets and financial liabilities are offset and the net amount is reported in the statement of financial position only when the Group or the Company has a legally enforceable right to offset the recognised amounts and intends either to settle such asset and liability on a net basis or to realise the assets and settle the liabilities simultaneously. The legally enforceable right must not be contingent on future events and must be enforceable in the normal course of business and in the event of default, insolvency or bankruptcy of the company or the counterparty.

2.11 Inventories

Inventories are stated at the lower of cost and net realisable value. Cost is determined based on the yearly weighted average price. Net realisable value is the estimated selling price in the ordinary course of business, less any selling expenses. Provision for slow moving or obsolete inventories is formed if deemed necessary.

2.12 Restricted cash

Restricted cash is cash not available for use. This cash cannot be used by the Company until a specific period of time passes or a specific event takes place in the future. In cases whereby restricted cash is expected to be used within a year from the balance sheet date, it is classified as current asset. If, however, the restricted cash is not expected to be used within a year from the balance sheet date, then it is classified as non-current asset.





2.13 Cash and cash equivalents

Cash and cash equivalents include cash, demand deposits and short-term investments of up to 3 months, with high liquidity and low risk.

2.14 Share capital and share premium

Share capital consists of the ordinary shares of the Company. Share capital is determined using the nominal value of shares that have been issued. Any excess of the fair value of the consideration received over the par value of the shares issued is recognized as share premium in shareholders' equity. Share capital issuance costs, net of related tax, are reflected as a deduction from share premium.

2.15 Borrowings

Borrowings are recognized initially at fair value, net of transaction costs incurred. After initial recognition are measured at amortised cost using the effective interest rate method. Gains and losses are recognised in the statement of comprehensive income when the liabilities are derecognised, as well as, over the period of the borrowings through the effective interest rate amortisation process.

Borrowing costs are expensed in the period in which they incur. Borrowing costs consist of interest and other costs that an entity incurs in connection with the borrowing of funds.

2.16 Current and deferred income tax

Income tax for the period comprises current and deferred tax. Tax is recognized in the statement of comprehensive income, except to the extent that it relates to items recognized in other comprehensive income or directly in equity. In this case, the tax is also recognized in other comprehensive income or directly in equity, respectively.

Current income tax is measured on the taxable income for the year using enacted or substantively enacted tax rates at the reporting date in the countries where the Group operates and generates taxable income. Management periodically evaluates positions taken in tax returns with respect to situations in which applicable tax regulation is subject to interpretation. It establishes provisions where appropriate on the basis of amounts expected to be paid to the tax authorities.

Deferred income taxes is provided on all temporary differences arising between the carrying amounts of assets and liabilities for financial reporting purposes and their tax bases.

Deferred tax liabilities are recognized for all taxable temporary differences except:

- where the deferred tax liability arises from the initial recognition of goodwill, of an asset or liability in a transaction that is not a business combination and, at the time of the transaction, affects neither the accounting profit nor taxable profit or loss;
- In respect of taxable temporary differences associated with investments in subsidiaries, associates and interest in joint ventures, where the timing of the reversal of the temporary differences can be controlled and it is probable that the temporary differences will not reverse in the foreseeable future.

Deferred tax assets are recognized for all deductible temporary differences, carry forward of unused tax losses, to the extent that is probable that taxable profit will be available against which the deductible temporary differences and the carry forward of unused tax losses can be utilized except:

where the deferred tax asset relating to the deductible temporary differences arises from the initial recognition of goodwill of an asset or liability in a transaction that is not a business combination and, at the time of the transaction, affects neither the accounting profit nor taxable profit or loss; and



Annual Financial Statements for the year ended 31 December 2022 (All amounts in Euro, unless stated otherwise)

• in respect of temporary differences associated with investment in subsidiaries and associates, deferred tax assets are recognized only to the extent that it is probable that the temporary differences will reverse in the foreseeable future and taxable profit will be available against which the temporary differences can be utilized.

Deferred tax is measured at the tax rates that are expected to apply in the year when the asset is realized or liability is settled based on tax rates (and tax laws) that have been enacted or substantively enacted at the reporting date. The carrying amount of deferred tax assets is reviewed at each reporting date and reduced to the extent that it is no longer probable that sufficient taxable profits will be available to allow all or part of the deferred tax asset to be utilized.

2.17 Employee benefits

(a) Post-employment benefits

The Group operates various post-employment schemes including both defined contribution and defined benefit plans. Payments are defined by the applicable local legislation and the fund's regulations.

Defined contribution plan

A defined contribution plan is a pension plan under which the Group pays fixed contributions into a separate entity. The Group has no legal or constructive obligations to pay further contributions if the fund does not hold sufficient assets to pay all employees the benefits relating to employee service in the current and prior periods.

For defined contribution plans, the Group pays contributions to publicly administered pension insurance plans on a mandatory basis. The Group has no further payment obligations once the contributions have been paid. The contributions are recognized as employee benefit expense when they are due. Prepaid contributions are recognized as an asset to the extent that a cash refund or a reduction in the future payments is available.

Defined benefit plans

Defined benefit plan is a pension plan which defines an amount of pension benefit that an employee will receive on retirement, usually dependent on one or more factors such as age, years of service and compensation.

The liability recognized in the statement of financial position in respect of defined benefit pension plans is the present value of the defined benefit obligation at the end of the reporting period less the fair value of plan assets. The liability of the defined benefit plan is calculated annually by an independent actuary with the use of the projected unit credit method. The present value of the defined benefit obligation is determined by discounting the estimated future cash outflows using interest rates of high-quality corporate bonds that are denominated in the currency in which the benefits will be paid, and that have terms to maturity approximating to the terms of the related pension obligation.

The current service cost of the defined benefit plan which is recognized in the statement of comprehensive income in employee benefit expense reflects the increase in the defined benefit obligation resulting from employee service in the current year, benefit changes curtailments and settlements. Past-service costs are recognized immediately in the income statement.

The net interest cost is calculated by applying the discount rate to the net balance of the defined benefit obligation and the fair value of plan assets.

Actuarial gains or losses arising from experience adjustments and changes in actuarial assumptions are charged or credited to other comprehensive income in the period in which they arise. Past-service costs are recognized immediately in the income statement.





(b) Employment termination benefits

Termination benefits are payable when employment is terminated before the normal retirement date, or when an employee accepts voluntary redundancy in exchange for these benefits. The Company recognizes termination benefits at the earlier of the following dates: (a) when the Company can no longer withdraw the offer of those benefits; and (b) when the entity recognizes costs for a restructuring that is within the scope of IAS 37 and involves the payment of termination benefits. In the case of an offer made to encourage voluntary redundancy, the termination benefits are measured based on the number of employees expected to accept the offer. Termination benefits falling due more than 12 months after the end of the reporting period are discounted to their present value.

In case of termination of employment where the number of employees who will use such benefits cannot be determined, the benefits are disclosed as contingent liabilities and are not accounted for.

2.18 Provisions and contingencies

Provisions are recognized when the Group or the Company has a present obligation (legal or constructive) as a result of a past event, it is probable that an outflow of resources embodying economic benefits will be required to settle the obligation and a reliable estimate can be made of the amount of the obligation. If the effect of the time value of money is material, provisions are measured by discounting the expected future cash flows at a pre-tax rate that reflects current market assessments of the time value of money and the risks specific to the liability. Where discounting is used, the increase of the provision due to the passage of time is recognized as a borrowing cost. Provisions are reviewed at each reporting date, and if it is no longer probable that an outflow of resources embodying economic benefits will be required to settle the obligation, they are reversed. Provisions are used only for expenditures for which they were originally recognized. No provisions are recognized for future operating losses.

Contingent liabilities are not recognised in the financial statements but are disclosed, unless the possibility of an outflow of resources embodying economic benefits is remote. Contingent assets are not recognised in the financial statements but are disclosed when an inflow of economic benefits is probable.

2.19 Revenue recognition

(a) Revenue from contracts with customers

Revenue comprises the fair value of the sale of goods and services, net of value-added tax and discounts. Revenue from contracts with customers is recognised when control of the goods or services is transferred to the customer at an amount that reflects the consideration to which the Group expects to be entitled in exchange for those goods or services. Control over goods sold and services rendered is transferred to the customer upon delivery of the respective products or service respectively. Revenue is recognised to the extent that it is probable that the economic benefits will flow to the Group and the revenue can be reliably measured.

Revenue is recognised as follows:

Provision of services

For provision of services, revenue is recognised in the accounting period in which the services are rendered, as the customer obtains control over the promised services, by reference to stage of completion of each specific performance obligation and assessed on the basis of the actual service provided as a proportion of the total services to be provided.

Sales of goods

Revenue is recognized when a contractual promise to a customer (performance obligation) is fulfilled by transferring the promised goods (which is when the customer obtains control over the promised goods).





Contract assets

When the Group performs by transferring goods or services to a customer before the customer pays consideration or before payment is due, the Group presents the contract as a contract asset, excluding any amounts presented as a receivable. A contract asset is the Group's right to consideration in exchange for goods or services that the entity has transferred to a customer.

Contract liabilities

When customer pays consideration, or the Group has a right to an amount of consideration that is unconditional, before the Group transfers a good or service to the customer, the Group presents the contract as a contract liability when the payment is made or the payment is due (whichever is earlier).

If customer pays consideration, or the entity has a right to an amount of consideration that is unconditional, before the entity transfers a good or service to the customer, the Company presents the contract as a contract liability when the payment is made, or the payment is due (whichever is earlier).

Incremental costs of obtaining a contract are expensed as incurred.

(b) Interest income

Interest income is recognised on an accrual basis using the effective interest method. In case of impairment of borrowings and receivables, interest income is recognized using the rate which discounts future flows for impairment purposes.

2.20 Earnings/(loss) per share

Basic earnings/(loss) per share are computed by dividing the profit/(loss) for the year attributable to the shareholders of the parent by the weighted average number of ordinary shares outstanding during each year.

Diluted earnings/(loss) per share are computed by dividing the profit/(loss) for the year attributable to shareholders of the parent by the weighted average number of ordinary shares outstanding during each year adjusted for the impact of share-based payments.

2.21 Dividend distribution

Dividend declared to the shareholders is recognised as a liability in the period they are approved by the General Assembly of the Company's shareholders.

3. Financial risk management

3.1 Financial risk factors

The Group is exposed to a variety of financial risks, such as market risks (foreign exchange risk, interest rate risk, etc.), credit risk and liquidity risk. Financial risks are associated with the following financial instruments: trade receivables, cash and cash equivalents, trade and other payables and borrowings.

(a) Market risk

i) Foreign exchange risk

Foreign exchange risk is the risk that the fair values of the cash flows of a financial instrument fluctuate due to foreign currency changes. The Group's revenues are mainly based on Euro denominated agreements and therefore the Group is not exposed to foreign exchange risk. However, the Group's management continuously monitors the foreign exchange risks that may arise and evaluates the need for such measures.



ii) Interest rate risk

Interest rate risk is the risk that the fair value of future cash flows of a financial instrument will fluctuate because of changes in the interest rates. The Group's exposure to the risk of changes in interest rates relates to the Group's bank borrowings, which are at floating rates. Management monitors on a continuous basis, fluctuations in interest rates and evaluates the need for taking relevant positions to hedge against such risks. At 31 December 2022, if interest rates on Euro denominated borrowings had been 1,0% higher with all other variables held constant, pre-tax loss for the year would have been €3,782 higher, excluding any positive impact of interest income on deposits.

(b) Credit risk

Credit risk is the risk of financial loss to the Group and the Company if a counterparty fails to meet its contractual obligations. Credit risk arises from cash and cash equivalents and trade and other receivables. For banks and financial institutions only well established with good reputation parties are accepted and the Company sets limits to the degree of exposure for each financial institution. The Management of the Company ensures that sales are addressed to customers with high credit reliability and ability. Due to the expansion of the Company's activities abroad, this risk becomes real especially with respect to foreign customers from other countries for which the effective control of credibility is not always easy. Therefore, the Company continuously develops and further evolves its internal risk management mechanisms to fully confront this risk.

(c) Liquidity risk

Liquidity risk is the risk that the Group or the Company will not be able to meet their financial obligations as they fall due. Liquidity risk is kept at low levels by ensuring that there is sufficient cash on demand and / or credit facilities to meet the financial obligations falling due in the next 12 months. The Group has sufficient undrawn borrowing facilities that can be utilized to fund any potential shortfall in cash resources. For the monitoring of the liquidity risk, the Group prepares cash flows forecasts on a frequent basis to ensure it has sufficient cash to meet its needs.

The table below analyzes the Group's and Company's financial liabilities as of 31 December 2022 and 2021 into relevant maturity groupings based on the remaining period from the balance sheet date to the contractual maturity date. The amounts disclosed in the table are the undiscounted contractual cash flows.

GROUP	31 December 2022					
	MATURITY OF FINANCIAL LIABILITIES					
	Within 1	From 1 to	Between 2	Takal		
	year	2 years	and 5 years	Total		
Trade payables	4,151,089	-	-	4,151,089		
Other current liabilities	892,527	-	-	892,527		
Lease liabilities	372,331	147,550	134,991	654,873		
Borrowings	104,514	100,054	118,732	323,300		
GROUP		31 Decem	ber 2021			
		MATURITY OF FINA	ANCIAL LIABILITIES			
	Within 1	From 1 to	Between 2			
	year	2 years	and 5 years	Total		
Trade payables	1,898,383	-	-	1,898,383		
Other current liabilities	522,913	-	-	522,913		
Lease liabilities	360,262	284,453	120,480	765,194		
Borrowings	212,953	101,104	215,425	529,482		



COMPANY	31 December 2022					
	MATURITY OF FINANCIAL LIABILITIES					
	Within 1	From 1 to 2	Between 2			
	year	years	and 5 years	Total		
Trade payables	4,154,309	-	-	4,154,309		
Other current liabilities	840,057	-	-	840,057		
Lease liabilities	372,331	147,550	134,991	654,873		
Borrowings	104,514	100,054	118,732	323,300		
COMPANY	31 December 2021					
		MATURITY OF FINA	ANCIAL LIABILITIES			
	Within 1	From 1 to 2	Between 2			
	year	years	and 5 years	Total		
Trade payables	1,901,603	-	-	1,901,603		
Other current liabilities	493,823	-	-	493,823		
Lease liabilities	360,262	284,453	120,480	765,194		
Borrowings	212,953	101,104	215,425	529,482		

Lease liabilities and borrowings are not in agreement with the respective amounts shown in the financial statements as they are contractual (undiscounted) cash flows, which include capital and interest.

Other current liabilities do not correspond to the amount shown in the statement of financial position as they include only financial liabilities. They do not include advances from customers, contract liabilities and social security.

3.2 Capital management

The primary objective of the Group's and Company's capital management is to ensure that it maintains a strong credit rating and healthy capital ratio in order to support its business plans and maximize shareholder value. An important means of managing capital is the use of the gearing ratio (ratio of net debt to equity). Net debt includes interest bearing borrowings, as well as long-term and short-term lease liabilities less cash and cash equivalents.

As the Group and Company's cash and cash equivalents exceeded borrowings and lease liabilities as at 31 December 2021 and 2022, their net debt position at those dates was negative.

	GRO	UP	COMPANY		
	31.12.2022	31.12.2021	31.12.2022	31.12.2021	
Long-term borrowings	206,149	297,770	206,149	297,770	
Short-term borrowings	91,621	191,622	91,621	191,622	
Long-term lease liabilities	272,609	395,913	272,609	395,913	
Short-term lease liabilities	357,521	341,335	357,521	341,335	
Cash and cash equivalents	(3,808,313)	(1,676,697)	(3,749,981)	(1,647,393)	
Net debt	(2,880,413)	(450,058)	(2,822,081)	(420,754)	
Total equity	5,342,983	4,065,315	5,719,730	4,353,985	
Net debt to equity	(0.54)	(0.11)	(0.49)	(0.10)	





3.3 Other risks

Geopolitical Risks

The ongoing war in Ukraine following the invasion of Russia in 2022 and imposition of economic sanctions against the Russian Federation are significantly affecting the energy market and consequently the global economy. There is no direct exposure of the Group to either Russia or Ukraine, and therefore no direct effect on its financial performance from these latest developments. The Greek economy recorded solid growth in the first half of 2022, but rising inflation took its toll on growth in the second half of the year. Increasing investments, governmental support measures and the implementation of the Greece 2.0 Recovery and Resilience Package. Therefore, the war in Ukraine has only indirect effects on the Group, through high energy costs and inflationary pressures and an increase in cyber threats, which may increase demand for some of our solutions.

3.4 Fair value estimation

The Group use the following scale to determine and disclose the fair value of financial instruments for each valuation technique:

Level 1: Traded (non-adjusted) prices on active markets for similar assets or liabilities.

Level 2: Other techniques for which all inflows with a major impact on recorded fair value are directly or indirectly observable.

Level 3: Techniques that use inflows with a major impact on recorded fair value not based on observable market data.

There are no other financial or non-financial assets or liabilities that are measured at fair value as at reporting period end.

The amounts presented in the Financial Statements for cash, trade and other receivables, trade and other current liabilities approach their respective fair values due to their short-term maturity.

The Group's financial instruments mainly include trade receivables, cash, trade payables and borrowings. The carrying amount of financial instruments approximates their fair value.

4. Important accounting estimates and judgements

The preparation of the Financial Statements requires the use of accounting estimates and judgements. Although these estimates and judgements are based on Management's best knowledge of current events and actions, as well as historical experience, actual events may ultimately differ from those estimates.

Significant accounting estimates and assumptions that involve important risk of causing future material adjustments to the assets' and liabilities' carrying values are discussed below:

(a) Income taxes

The provision for income taxes in accordance with IAS 12 "Income taxes", are the amounts expected to be paid to the taxation authorities and includes provision for current income taxes reported and the potential additional tax that may be imposed as a result of audits by the taxation authorities. Group entities are subject to income taxes in different jurisdictions and significant management judgment is required in determining provision for income taxes. Actual income taxes could vary from these estimates due to future changes in income tax law, significant changes in the jurisdictions in which the Group and the Company operate, or unpredicted results from the final determination of each year's liability by tax authorities. These changes could have a significant impact on the Group's and the Company's financial position. Where the actual additional taxes payable are different from the amounts that were initially recorded, these



differences will impact the income tax and deferred tax provisions in the period in which such a determination is made.

Deferred income tax assets and liabilities have been provided for the tax effects of temporary differences between the carrying amount and tax base of such assets and liabilities, using enacted tax rates in effect in the years in which the differences are expected to reverse. Deferred tax assets are recognized for all deductible temporary differences and carry forward of unused tax losses, to the extent that it is probable that taxable profit will be available against which the deductible temporary differences and the carry forward of unused tax losses can be utilized. The accounting estimate related to deferred tax assets requires management to make assumptions regarding the timing of future events, including the probability of expected future taxable income and available tax planning opportunities.

(b) Provision for expected credit losses of trade receivables

Management periodically reassess the adequacy of allowance for doubtful accounts receivable following an expected credit losses ('ECLs') approach. Because of the number of accounts, it is not practical to review the collectability of each account. Therefore, at each reporting date, the expected loss rate is assessed on the basis of historical credit losses adjusted to reflect current and forward-looking information. ECLs are based on the difference between the contractual cash flows due and all the cash flows that the Group expects to receive taking into consideration reports from its legal department.

(c) Provision for legal cases

For the allowance of legal cases management assesses the probability of negative outcome, as well as possible payment amounts for their settlement.

(d) Useful life of Depreciated assets

The Group's assets (Property Plant and Equipment, Intangible assets, Right-of Use) are depreciated over their estimated remaining useful lives. These useful lives are periodically reassessed to determine whether the original period continues to be appropriate. The actual lives of these assets can vary depending on a variety of factors such as technological innovation and maintenance programmes.

(e) Impairment testing of intangible assets

The carrying values of intangible assets are assessed for indications of impairment on an annual basis the recoverable amount of the asset is estimated based on value in use calculation. The impairment test is a complex process requiring significant management judgment and is based on key assumptions about future profitability and cash flows and selecting the appropriate discount and long-term growth rates. The subjectivity involved in the key assumptions used by Management in the impairment review and the inherent uncertainty of those assumptions is high.

(f) Impairment testing of investment in subsidiaries

The Company's Management evaluates on a annual basis whether there are indications of impairment of investments in subsidiaries. If there are such indications, Management calculates the recoverable amount as the higher of fair value and value in use. The impairment test is a complex process requiring significant management judgment and is based on key assumptions about future profitability and cash flows and selecting the appropriate discount and long-term growth rates. The subjectivity involved in the key assumptions used by Management in the impairment review and the inherent uncertainty of those assumptions is high.

(g) Recognition of costs for development of software programmes

Costs that are directly associated with development of software programmes controlled by the Group, are recognized as intangible assets in the financial statements only when it is more than probable that the economic benefits that will be generated from these intangible assets will flow to the Group. In the assessment of future economic benefits the Group takes into account the technical possibility to complete the intangible asset in order to bring it to use or sale, the existence of market for the product that the



Annual Financial Statements for the year ended 31 December 2022 (All amounts in Euro, unless stated otherwise)

intangible asset produces or if it this is to be used internally the usefulness of the intangible asset as well as the possibility or reliable measurement of the expenses that will be allocated to the intangible asset incurred over its development.

5. Group segment information

The Group's primary segment reporting is categorized by business activity because the risk and profitability of the Group are mainly affected by the type of the product and services offered.

The Group, in accordance with the Strategic Business Plan for 2022-2026, operates under three business segments "Cyber Security Operations", "Field Services Operations" and "Infrastructure & Cloud Operations". This structure is considered an efficient way to improve market penetration and increase business, as the Group shall fully exploit the continuous investment plan in R&D and shall create economies of scale and to pursue large scale projects and critical business transactions.

The Group's and Company's key operating segments are:

1) Cyber Security Operations

In a cyber world full of viruses, malware, hacktivists and cyber criminals the Group and the Company have a mission to efficiently protect companies and organizations from the impact of cyber-attacks while offering an extensive suite of security services and solutions. With guidance and expertise, clients can significantly enhance the protection of mission-critical data from evolving threats.


2) Field Services Operations

The Group offers high-quality on-site services in an unparalleled geographical footprint with 40+ service points across Greece and Cyprus. The highly skilled engineers and support specialists are dedicated to assisting Company's customers with a variety of activities enabling them to increase efficiency and reduce service and repairs. Offering extensive experience that includes, but is not limited, to Service Providers Networks and Enterprise Network and IT, including Preventive and Corrective maintenance activities

3) Infrastructure & Cloud Operations

Group's teams continuously explore and assess new technologies so the customers can enjoy high-quality solutions and services. With the ever-changing dynamics of the new marketplace and the different vendor's technology strategy and objectives, Group opt to providing state of the art design and implementation services based on the customers' needs, by always finding the best fit for every case.

Accounting policies of the operating segments are the same as those followed for the preparation of the financial statements. Intersegment transfers or transactions are conducted under normal commercial terms and conditions that would also apply to independent third parties.





for the year ended 31 December 2022 (All amounts in Euro, unless stated otherwise)

Segment information and reconciliation to the Group's consolidated figures for the years ended December 31, 2022 and 2021 is analyzed as follows:

	Cyber	Field	Infrastructure	Fintech	
01.01.2022 -	Security	Services	& Cloud	and	
31.12.2022	Operations	Operations	Operations	Analytics	Total
Revenue	3,210,084	10,812,209	8,989,758	-	23,012,051
Cost of sales	(2,629,906)	(8,239,348)	(6,853,803)		(17,723,057)
Gross profit	580,178	2,572,861	2,135,956		5,288,994
Operating Profit	249,910	755,742	662,747		1,668,400
	Cyber	Field	Infrastructure	Fintech	
01.01.2021 -	Security	Services	& Cloud	and	
31.12.2021*	Operations	Operations	Operations	Analytics	Total
Revenue	2,089,769	8,991,033	3,653,910	1,026,730	15,761,441
Cost of sales	(1,868,889)	(6,511,716)	(2,939,009)	(918,104)	(12,237,718)
Gross profit	220,880	2,479,316	714,901	108,626	3,523,723
Operating Profit/(Loss)	(97,867)	706,403	(42,016)	330,047	896,566

^{*} On December 31, 2021, Fintech and Analytics segment included the operating results of Company's subsidiaries "TensorFin Single Member S.A." and "Daedalus Technologies FZE". On 11 October 2021 the Shareholders' General Meeting of the Company approved the sale of 100% of the outstanding shares in TensorFin Single Member S.A. and Daedalus Technologies FZE.



6. Property, plant and equipment

Property, plant and equipment are analyzed as follows:

			G	ROUP & COMPANY	1	
	Note _	Buildings	Machinery	Motor Vehicles	Furniture and other equipment	Total
Cost						
1 January 2021 Additions		499,276 -	91,737 500	3,218	1,090,589 48,196	1,684,819 48,696
Disposals / Write- offs			-	-	(143,760)	(143,760)
31 December 2021	_	499,276	92,237	3,218	995,026	1,589,755
Additions	_	1,750	2,636	-	95,111	99,497
31 December 2022	_	501,026	94,873	3,218	1,090,136	1,689,252
Accumulated depreciation						
1 January 2021 Depreciation		(286,233)	(39,125)	(2,441)	(877,895)	(1,205,695)
expense Disposals / Write-	23	(49,879)	(8,510)	(368)	(72,986)	(131,744)
offs		-	-	-	143,752	143,752
31 December 2021	- -	(336,113)	(47,635)	(2,809)	(807,129)	(1,193,687)
Depreciation expense	23	(49,778)	(10,646)	(252)	(75,425)	(136,101)
31 December 2022		(385,891)	(58,281)	(3,061)	(882,555)	(1,329,788)
Net book value at 31.12.2021	<u>-</u>	163,163	44,601	408	187,896	396,068
Net book value at 31.12.2022		115,135	36,591	156	207,581	359,464

There is no property, plant and equipment pledged as security.



7. Right-of-use assets and Lease liabilities

Right-of-use assets are analyzed as follows:

	GROUP & COMPANY			
	Note	Buildings	Motor Vehicles	Total
Cost				
1 January 2021		764,482	857,927	1,622,409
Additions		16,872	166,019	182,892
Other movements		27	(3,253)	(3,225)
31 December 2021		781,382	1,020,694	1,802,075
Additions		8,715	262,895	271,610
Other movements		36,925	(35,538)	1,386
31 December 2022	_	827,021	1,248,050	2,075,071
Accumulated depreciation				
1 January 2021		(309,244)	(399,499)	(708,743)
Depreciation expense	23	(159,885)	(223,520)	(383,406)
31 December 2021		(469,129)	(623,019)	(1,092,148)
Depreciation expense	23	(181,842)	(202,028)	(383,870)
31 December 2022		(650,971)	(825,047)	(1,476,018)
Net book value at 31.12.2021		312,253	397,674	709,927
Net book value at 31.12.2022	<u> </u>	176,050	423,003	599,053

The consolidated and separate statement of financial position as of 31 December 2022 and 2021 include the following amounts related to lease liabilities:

	GROUP & COMPANY	GROUP & COMPANY
	31.12.2022	31.12.2021
Lease liabilities (short-term portion)	357,521	341,335
Lease liabilities (long-term portion)	272,609	395,913
Total lease liabilities	630,130	737,247

As referred to in note 2.2 the Group has applied the practical expedient provided by the IFRS 16 amendment to all rent concessions occurring as a direct consequence of the Covid-19 pandemic, which all meet the conditions provided in the amendment.

During the comparative period the Company had benefited from a 40% reduction of lease payments on buildings for the months from January to April 2021. The effect of the 40% discount of lease payments of €22,991 had been accounted for as a negative variable lease that are not dependent on an index or a rate and not as a lease modification in the statement of comprehensive income under "Other income / (expenses) - net" (Note 24).



The maturity analysis of lease liabilities is presented below:

	GROUP & COMPANY 31.12.2022	GROUP & COMPANY 31.12.2021
Lease liabilities-minimum lease payments		
Up to 1 year	372,331	360,262
1 to 2 years	147,550	404,932
2 to 5 years	134,991	-
Total	654,873	765,194
Less: Future finance cost of lease liabilities	(24,743)	(27,947)
Present value of lease liabilities	630,130	737,247

The present value of lease liabilities is analyzed below:

	GROUP & COMPANY	GROUP & COMPANY
	31.12.2022	31.12.2021
Up to 1 year	357,521	341,335
1 to 5 years	272,609	395,913
Total	630,130	737,247

8. Intangible assets

Intangible assets are analyzed as follows:

			GROUP	
	Note	Software	Software development cost	Total
Cost				
1 January 2021		477,393	7,228,730	7,706,123
Additions		220,093	-	220,093
Disposal of subsidiary		-	(811,440)	(811,440)
31 December 2021		697,486	6,417,289	7,114,776
Additions		582,588	-	582,588
31 December 2022	_	1,280,074	6,417,289	7,697,364
Accumulated amortisation and impairment				
1 January 2021		(341,433)	(5,331,485)	(5,672,918)
Amortization charge	23	(172,198)	(774,604)	(946,802)
Disposal of subsidiary			326,527	326,527
31 December 2021		(513,632)	(5,779,561)	(6,293,193)
Amortization charge	23	(247,757)	(451,008)	(698,766)
31 December 2022	_	(761,389)	(6,230,570)	(6,991,959)
Net book value at 31.12.2021		183,855	637,728	821,583
Net book value at 31.12.2022		518,685	186,720	705,405

	COMPANY			
	Note	Software	Software development cost	Total
Cost				
1 January 2021		477,393	7,228,730	7,706,123
Additions		220,093	-	220,093
Transfer to subsidiary		(7,943)	(1,941,570)	(1,949,513)
31 December 2021		689,543	5,287,160	5,976,703
Additions		582,588		582,588
31 December 2022	<u> </u>	1,272,131	5,287,160	6,559,291
Accumulated amortisation and impairment				
1 January 2021		(341,433)	(5,331,485)	(5,672,918)
Amortization charge	23	(172,198)	(626,828)	(799,027)
Transfer to subsidiary		6,955	1,309,870	1,316,825
31 December 2021		(506,677)	(4,648,443)	(5,155,120)
Amortization charge	23	(247,757)	(451,008)	(698,766)
31 December 2022	_	(754,434)	(5,099,451)	(5,853,885)
Net book value at 31.12.2021		182,867	638,717	821,583
Net book value at 31.12.2022		517,697	187,708	705,406

9. Investment in subsidiaries

Subsidiaries of the Company are analyzed as follows:

	31.12.2022		31.12.2021	
Company Name	Value of participation	% of participation	Value of participation	% of participation
NEUROSOFT CYPRUS LTD	422,930	100%	242,930	100%
NEUROSOFT ROMANIA SRL*	-	95%	-	95%
TENSORFIN SINGE MEMBER SA*	-	0%	-	0%
DAEDALUS TECHNOLOGIES FZE	-	0%	-	0%
	422,930		242,930	

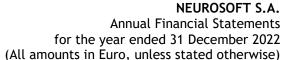
^{*} The Company holds a stake of 95% indirectly in Neurosoft Romania SRL through its subsidiary Neurosoft Cyprus Ltd.

At the Company's separate financial statements, investments in subsidiaries are accounted for at cost less impairment loss.

Investments in subsidiaries movement is as follows:

	31.12.2022	31.12.2021
Opening Balance	242,930	398,799
Incorporation of Tensorfin through spin-off of Fintech sector	-	752,060
Share capital increase of subsidiary	180,000	-
Disposal of Subsidiaries		(907,928)
Closing Balance	422,930	242,930

^{**} Tensorfin Single Member SA and Daedalus Technologies FZE were disposed on 31 October 2021 (please see below the details of transactions).





In 2022, the Company proceeded with an increase of the subsidiary's share capital of €180,000 NEUROSOFT CYPRUS LTD.

Incorporation Tensorfin Single Member S.A.

In December 2020, the Board of Directors of NEUROSOFT S.A. approved the spin-off of the Fintech sector of the Company operations with the intention to create a new legal entity for the spin off. The spin-off procedure was completed on 14.06.2021 and the new entity "TENSORFIN SINGLE MEMBER S.A.", a 100% subsidiary of NEUROSOFT S.A. was created, upon registration in the Greek General Commercial Registry (G.E.MI.) of the Beneficiary Entity under the corporate name "TensorFin Software Production Single Member Société Anonyme", with the distinctive title "TensorFin Single Member SA".

All the data resulting from the Transformation Balance Sheet date up to the date of completion of the spin-off process ("Transitional period") are transferred to the Beneficiary Entity on the date of completion of the demerger. Following the completion of the spin-off process, the Beneficiary Entity was a whollyowned (100%) subsidiary of the Company with no effect on the Group's ownership interest. As we described below on October 2021 the subsidiary was sold to a third party.

Following the completion of the process, the assets and liabilities, as they have been formed on 14 June 2021 were transferred from the Company to the new incorporated entity "Tensorfin Single Member SA", as follows:

Investments in subsidiaries

	Neurosoft	Tensorfin Single Member
Balances at the spin-off date (June 14, 2021)	SA	SA SA
ASSETS		
Non-current assets		
Intangible assets	(632,688)	632,688
Investments	752,060	
	119,372	632,688
Current assets		
Trade receivables	(164,502)	164,501.91
Other current assets	(12,569)	12,568.93
	(177,071)	177,071
Total assets	(57,699)	809,759
EQUITY		
Share capital	-	752,060
Reserve created due to spin-off of Fintech sector Transfer of accumulated loss of transitional period of spin-off of	254,606	(254,606)
Fintech sector	176,179	(176,179)
Total equity	430,785	321,275
LIABILITIES Non-current liabilities		
Deferred tax liabilities	(135,497)	135,497
Employee benefit plans	(68,438)	68,438
	(203,935)	203,935
Current liabilities	(===,:==,	
Trade payables	(75,780)	75,780
Other current liabilities	(208,769)	208,769
	(284,549)	284,551
Total liabilities	(488,484)	488,484
Total equity and liabilities	(57,699)	809,761
	-	



Disposal of Tensorfin Single Member S.A. and Tensorfin Single Member S.A.

On 31.10.2021, following the approval of the Shareholders' General Meeting of NEUROSOFT S.A. which took place on 11.10.2021, the sale of 100% of the outstanding shares of TENSORFIN SINGLE MEMBER S.A. and DAEDALUS TECHNOLOGIES FZE was completed for a purchase price of \in 802,000 resulting in a gain of \in 281,132 for the Group and 148,737 for the Company, which is included in the Statement of Comprehensive Income.

Following the completion of the disposal, the net assets ,the gain of disposal in the consolidated financial statement and the total consideration mentioned as follows:

	Tensorfin	Daedalus	Total
	31.10.2021	31.10.2021	31.10.2021
Consideration tranferred	752,000	50,000	802,000
Net assets disposed of	(407,827)	367	(407,460)
Goodwill	<u> </u>	(113,408)	(113,408)
Gain on disposal	344,173	(63,041)	281,132

10. Other non - current assets

Other non-current assets are analyzed as follows:

	GROUP		COMPANY	
	31.12.2022	31.12.2021	31.12.2022	31.12.2021
Guarantees	91,476	87,125	91,476	87,123
Total	91,476	87,125	91,476	87,123

11. Inventories

Inventories are analyzed as follows:

	GROUP		COMPANY	
	31.12.2022	31.12.2021	31.12.2022	31,12,2021
Merchandise	796,441	382,689	796,441	382,689
Total	796,441	382,689	796,441	382,689



12. Trade receivables

Trade receivables are analyzed as follows:

		GROUP		COMP	ANY
	Note	31.12.2022	31.12.2021	31.12.2022	31.12.2021
Trade receivables - Third Parties		4,884,867	2,510,805	4,884,867	2,510,805
Trade receivables - Related parties	29	1,648,268	1,819,861	1,644,348	1,788,220
Cheques and notes receivable		62,843	79,774	62,843	79,774
Doubtful trade receivables		174,321	174,321	174,321	174,321
Other		168,576	82,506	168,576	82,506
Less: Allowance for doubtful trade					
receivable		(287,476)	(198,299)	(287,476)	(198,299)
Total		6,651,399	4,468,969	6,647,479	4,437,328

The fair value of trade receivables approximates their carrying values.

The movement on allowance for doubtful trade receivable is presented in the following table:

	GROUP & COMPANY
1 January 2021	(198,299)
31 December 2021	(198,299)
1 January 2022	(198,299)
Increase of provision	(89,178)
31 December 2022	(287,476)

The Group and the Company apply the IFRS 9 simplified approach to measuring expected credit losses, which uses a lifetime expected credit loss allowance for all trade receivables. To measure the expected credit losses, trade receivables have been grouped based on shared credit risk characteristics and the days past due. Trade receivables impairment provision of €287,476 as of 31 December 2022 (2021: €198,299) relates to trade receivables overdue for more than 1 year.

The ageing analysis of trade receivables as of December 31, 2022 and 2021 is the following:

	GRO	UP	СОМР	ANY
	31.12.2022	31.12.2021	31.12.2022	31.12.2021
Not past due and not impaired	5,829,379	3,830,941	5,825,459	3,799,300
Overdue:				
Up to 3 months	754,485	658,128	754,485	658,128
3 - 6 months	61,408	7,349	61,408	7,349
6 months to 1 year	-	25,186		25,186
Over 1 year	293,603	145,663	293,603	145,663
	6,938,875	4,667,267	6,934,955	4,635,627
Less: Provision for impairment	(287,476)	(198,299)	(287,476)	(198,299)
Trade receivables - net	6,651,399	4,468,969	6,647,479	4,437,328



Trade receivables are denominated in the following currencies:

	GROUP		COMP	ANY
	31.12.2022	31.12.2021	31.12.2022	31.12.2021
EURO (EUR)	6,651,399	4,443,534	6,647,479	4,411,893
UNITED ARAB EMIRATES DIRHAM (AED)	-	25,435		25,435
	6,651,399	4,468,969	6,647,479	4,437,328

13. Other current assets

Other current assets are analyzed as follows:

		GRO	DUP	COMI	PANY
	Note	31.12.2022	31.12.2021	31.12.2022	31.12.2021
Prepaid expenses		414,242	684,901	389,308	771,379
Contract assets		244,626	13,010	244,626	13,010
Advances to suppliers/creditors		75,597	69,740	75,597	69,740
Advances to employees and					
other advances		6,177	5,861	6,177	5,861
Receivables from related parties	29	-	-	170,257	170,257
Other debtors		127,764	46,386	121,553	39,978
Less: Provision for impairment		(25,922)	(25,922)	(196,179)	(196,179)
Total		842,482	793,975	811,338	874,044

Other current assets are denominated in the following currencies:

	GRO	GROUP		PANY
	31.12.2022	31.12.2021	31.12.2022	31.12.2021
EURO (EUR)	842,482	464,921	8111,338	544,990
US DOLLAR (USD)	<u> </u>	329,054		329,054
	842,482	793,975	811,338	874,044

14. Cash and cash equivalents

Cash and cash equivalents are analyzed as follows:

	GROUP		COMPANY	
	31.12.2022	31.12.2021	31.12.2022	31.12.2021
Cash in hand	15,036	11,940	15,036	11,940
Cash at bank	3,793,277	1,664,757	3,734,945	1,635,453
Total	3,808,313	1,676,697	3,749,981	1,647,393



The cash and cash equivalents are denominated in the following currencies:

	GRO	GROUP		PANY
	31.12.2022	31.12.2021	31.12.2022	31.12.2021
EURO (EUR)	3,807,025	1,642,537	3,748,694	1,613,233
USA Dollars (USD)	175	32,986	175	32,986
BRITISH POUND (GBP)	1,112	1,173	1,112	1,173
	3,808,313	1,676,697	3,749,981	1,647,393

15. Share capital

As of December 31, 2022 and December 31, 2021 the Company's share capital amounted to €3,965,612, divided into 25,584,594 ordinary shares with a par value of €0.155 each.

The major shareholders of the Company's share capital are as follows:

Shareholders	Number of shares	Percentage %
OPAP INVESTMENT LIMITED	9,770,444	38.19%
OPAP INTERNATIONAL LIMITED	6,401,241	25.02%
INTERNATIONAL GAME TECHNOLOGY PLC	4,176,537	16.32%
OPAP CYPRUS LIMITED	1,154,315	4.51%
FREE FLOAT	4,082,057	15.96%
Total	25,584,594	100.00%

16. Reserves

Other reserves are analyzed as follows:

	GROU	IP	COMPANY		
	31.12.2022	31.12.2022 31.12.2021		31.12.2021	
Legal reserve	440,986	372,792	440,986	372,792	
Special reserve	4,847	4,847	4,847	4,847	
Total	445,832	377,638	445,832	377,638	

Legal Reserve: Under Greek corporate law, corporations are required to transfer a minimum of 5% of their annual net profit as reflected in their statutory books to a legal reserve, until such reserve equals one-third of the paid-in share capital. This reserve cannot be distributed through the life of the corporation. During the year 2022, the Company has transferred from retained earnings to legal reserve the amount of €68,194.

Special Reserve: Under Greek corporate law, corporations may establish a special reserve without a particular purpose after the decision of the shareholders at their Annual General Meeting or if required by its Articles of Association. The special reserve has been created from non-distributed after-tax profits of previous years.





17. Borrowings

	GROUP AND COMPANY		
	31.12.2022	31.12.2021	
Long-term borrowings			
Long-term bank borrowings	206,149	297,770	
Total non-current borrowings	206,149	297,770	
Short-term borrowings			
Short-term portion of long-term bank borrowings	91,621	91,622	
Open credit facility		100,000	
Total current borrowings	91,621	191,622	
Total borrowings	297,770	489,392	

On 30 March 2016, the Company signed a supplemental agreement with Alpha Bank S.A. in order to amend the repayment terms of the outstanding balance of the loan as of that date of ξ 916,216. According to the terms of this agreement, the loan is repayable within 10 years in 40 equal quarterly installments of ξ 22,905.39, with the last installment payable on 31 December 2025. As of 31 December 2022, the outstanding balance of the loan amounts to ξ 297,770. The loan is at floating rate based on 3 months Euribor, plus a margin of 3% and a contribution of 0,6%.

On 19 March 2018, the Company entered into a loan agreement with Eurobank SA, according to which the Bank created an open credit facility account for the Company with a credit limit of $\[mathebox{\ensuremath{\mathfrak{E}}}$ 1,500,000. On April 9 2021, the Company signed a supplemental agreement with Eurobank S.A., according to which the credit limit of the open credit facility account increased from $\[mathebox{\ensuremath{\mathfrak{E}}}$ 1,500,000 to $\[mathebox{\ensuremath{\mathfrak{E}}}$ 2,000,000. All other terms of the initial loan agreement with Eurobank S.A. remain unchanged. The facility is at floating rate, equal to the working capital base rate as announced by the Bank. As of December 31, 2022, the outstanding balance of the loan amounts to $\[mathebox{\ensuremath{\mathfrak{E}}}$ - (2021: $\[mathebox{\ensuremath{\mathfrak{E}}}$ 100,000).

All Company borrowings are expressed in Euros.

The above loan agreements do not contain mortgages and pledges on the assets of the Company.



The movements in the Group's and Company's borrowings are as follows:

GROUP AND COMPANY		31.12.2021			31.12.2022
	Year of maturity	Book value	Additions	Repayments	Book value
Loan, amount €916,216 Open credit facility,	2025	389,392	-	(91,621)	297,770
€2,000,000		100,000	400,000	(500,000)	-
		489,392	400,000	(591,621)	297,770

Exposure to changes in interest rates and the dates of repricing are set out in the following table:

GROUP AND COMPANY

	FLOATING INTEREST RATE			
	3 months	6 months	Total	
31.12.2022		<u>-</u>		
Total borrowings	297,770	-	297,770	
	297,770	-	297,770	
31,12,2021				
Total borrowings	389,392	100,000	489,392	
	389,392	100,000	489,392	

The maturities of non-current borrowings are as follows:

	GROUP AND	GROUP AND COMPANY		
	31.12.2022	31.12.2021		
Between 1 and 2 years	91,621	91,622		
2 to 5 years	114,527	183,244		
Over 5 years	_	22,904		
	206,148	297,770		

18. Deferred taxes

Deferred tax assets and liabilities are offset when there is a legally enforceable right to offset the current tax assets against the current tax liabilities and when the deferred income taxes concern the same tax authority. The offset amounts for the Group and the Company are the following:

	GROUP AND	GROUP AND COMPANY		
	31.12.2022	31.12.2021		
Deferred tax liabilities	(206,310)	(293,257)		
Deferred tax assets	101,893	127,574		
Net deferred tax liabilities	(104,417)	(165,683)		

The movement in the deferred income tax account is as follows:

	GROUP AND COMPANY	
	31.12.2022	31,12,2021
Balance at beginning of year	(165,683)	(394,211)
Impact from spin-off/ sale of subsidiary	-	135,497
Charge recognised in statement of comprehensive income	61,793	98,971
Charge recognised in statement of other comprehensive income	(527)	(5,939)
Balance at end of year	(104,417)	(165,683)

Changes in deferred tax assets and liabilities during the year, without taking into account the offsetting of balances pertaining to the same tax authority, are the following:

Deferred tax liabilities

1 January 2021 Impact from spin-off/ sale of subsidiary	Intangible assets (553,868) 150,554	Total (553,868) 150,554
Recognized to the statement of comprehensive income 31 December 2021	110,057 (293,257)	110,057 (293,257)
1 January 2022 Recognized to the statement of comprehensive income 31 December 2022	(293,258) 86,947 (206,311)	(293,257) 86,947 (206,310)

Deferred tax assets

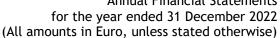
	Leases	Employee benefit plans	Provisions for bad debts	Other	Total
1 January 2021	5,923	32,471	43,210	78,053	159,656
Impact from spin-off/ sale of subsidiary Recognized to the statement of	-	(15,056)	, <u>-</u>	-	(15,056)
comprehensive income Recognized to other comprehensive	88	(505)	-	(10,670)	(11,087)
income	-	(5,939)	-	-	(5,939)
31 December 2021	6,010	10,971	43,210	67,383	127,574
1 January 2022 Recognized to the statement of	6,010	10,971	43,210	67,383	127,574
comprehensive income Recognized to other comprehensive	826	4,161	19,619	(49,761)	(25,154)
income		(527)			(527)
31 December 2022	6,837	14,605	62,829	17,622	101,893

19. Employee benefit plans

Under Greek labor law, employees are entitled to termination payments in the event of dismissal or retirement with the amount of payment varying in relation to the employee's compensation, length of service and manner of termination (dismissed or retired). Employees who resign or are dismissed with cause are not entitled to termination payments. The indemnity payable in case of retirement is equal to 40% of the amount which would be payable upon dismissal without cause. In Greece, local practice is that pension plans are not funded. In accordance with this practice, the Company does not fund these plans.

The provision for staff retirement indemnity is reflected in the financial statements in accordance with IAS 19 "Employee Benefits" and is based on an independent actuarial study. The details and principal assumptions of the actuarial study for both the Group and the Company, as of 31 December 2022 and 2021 are as follows:

	GROUP AND C	GROUP AND COMPANY		
	31.12.2022			
Liabilities in the Statement of Financial Position for:				
Retirement benefits	66,383 49,865			
Total	66,383	49,865		





The amounts recognized in the Statement of Comprehensive Income are as follows:

	GROUP AND	GROUP AND COMPANY		
Charge for:	01.01.2022 - 31.12.2022	01.01.2021- 31.12.2021		
Current service cost	19,450	22,105		
Interest cost	299	401		
Cost of settlements / cuts / special cases	20,029	17,020		
Total	39,778	39,526		

The movement in the liability recognized in the Statement of Financial Position is as follows:

	GROUP AND COMPANY		
	31.12.2022	31.12.2021	
Opening balance	49,865	135,292	
Current service cost	19,450	22,105	
Interest cost	299	401	
Cost of settlements / cuts / special cases	20,029	18,887	
Benefits paid	(20,865)	(26,672)	
Effect of spin-off	-	(68,438)	
Actuarial losses	(2,395)	(31,710)	
Closing balance	66,383	49,865	

The principal actuarial assumptions used for accounting purposes are:

	GROUP AND (GROUP AND COMPANY		
	31.12.2022	31.12.2021		
Discount rate	1.80%	0.60%		
Annual salary increase	1.80%	2.00%		
Inflation rate	2.20%	1.80%		

The sensitivity analysis of pension benefits against changes in principal assumptions is as follows:

	Effect on li	Effect on liability in financial year 2022			
	Change in assumption by	Increase in assumption	Decrease in assumption		
Discount rate	0.50%	(4.73%)	5.00%		
Annual salary increase	0.50%	3.61%	(3.45%)		

20. Trade payables

Trade payables are analyzed as follows:

		GROUP		COMPANY	
	Note	31.12.2022	31.12.2021	31.12.2022	31.12.2021
Trade payables		4,131,380	1,887,888	4,134,600	1,888,108
Trade payables - Related					
parties	29	19,709	10,495	19,709	13,495
Total		4,151,089	1,898,383	4,154,309	1,901,603

The amount of trade payables mainly consists of suppliers' for the OPAP Arena project and suppliers' for other projects that have been awarded to the Company at the end of the year and the relative supplies were bought. The amounts have been paid during the first quarter of 2023...

The fair value of trade payables approximates their carrying values.



Payables are denominated in the following currencies:

	GRO	GROUP		COMPANY	
	31.12.2022	31.12.2021	31.12.2022	31.12.2021	
EURO (EUR)	4,076,365	1,799,986	4,079,584	1,803,205	
US DOLLAR (USD)	74,725	98,398	74,725	98,398	
	4,151,089	1,898,383	4,154,309	1,901,603	

21. Other tax liabilities

Other tax liabilities are analyzed as follows:

	GROUP		COMPANY	
	31.12.2022	31.12.2021	31.12.2022	31.12.2021
VAT payable	1,180,020	523,375	1,181,556	522,130
Other taxes and duties payable	209,674	157,049	209,674	157,049
Total	1,389,694	680,424	1,391,230	679,178

22. Other current liabilities

Other current liabilities are analyzed as follows:

	GROUP		COMPANY	
	31.12.2022	31.12.2021	31.12.2022	31.12.2021
Social security liabilities	287,186	245,302	287,186	245,302
Contract liabilities	241,110	335,230	241,612	335,731
Advances from customers	26,466	24,859	26,466	24,859
Accrued expenses	829,117	480,364	812,004	461,165
Other current liabilities	63,409	42,549	28,053	32,658
Total	1,447,289	1,128,303	1,395,321	1,099,715

The fair value of other current liabilities approximate their carrying values.



23. Expenses per category

Expenses (cost of sales, selling and distribution, administrative) are analyzed as follows:

		GR	OUP	COM	PANY
		01.01.2022	01.01.2021	01.01.2022	01.01.2021
		-	-	-	-
	Note	31.12.2022	31.12.2021	31.12.2022	31.12.2021
Payroll and related costs	26	6,982,477	6,689,996	6,982,477	6,371,528
Professional fees and services		4,678,583	3,518,076	4,573,543	3,695,103
Taxes and duties		14,978	14,130	14,628	12,180
Cost of sales of inventory and					
consumables		5,440,784	1,351,352	5,440,784	1,351,352
Depreciation of PPE and right-of-use					
assets and amortization of					
intangible assets	6,7,8	1,218,737	1,461,952	1,218,737	1,314,176
Allowance for doubtful trade					
receivables	12	89,178	-	89,178	-
Logistics-warehousing services		520,043	278,397	520,043	278,397
Transportation expenses		613,068	291,926	613,068	291,243
Subscriptions		655,716	573,881	655,716	574,776
Consumables		222,820	133,104	222,820	133,104
Utilities		134,349	102,796	133,017	96,968
Travel expenses		420,111	325,183	419,052	311,159
Advertising costs		59,692	44,410	59,692	43,482
Rents		181,428	150,507	181,428	140,275
Insurance expenses		35,386	31,395	35,386	31,391
Other expenses		213,615	522,385	213,615	511,375
Total		21,480,965	15,489,490	21,373,184	15,156,508

The above expenses in the financial statements of the fiscal year 2022 and 2021 are presented as follows:

	GROUP		COMPANY	
	01.01.2021			01.01.2021
	01.01.2022 -	-	01.01.2022 -	-
	31.12.2022	31.12.2021	31.12.2022	31.12.2021
Cost of sales	17,723,057	12,237,718	17,640,065	11,981,322
Distribution expenses	1,365,258	1,131,051	1,356,636	1,104,412
Administrative expenses	2,392,651	2,120,721	2,376,483	2,070,773
Total	21,480,965	15,489,490	21,373,184	15,156,508

24. Other income

	GROUP		COMPANY	
	01.01.2022 -	01.01.2021	01.01.2022	01.01.2021
	31.12.2022	- 31.12.2021	- 31.12.2022	- 31.12.2021
		31.12.2021	31.12.2022	31.12.2021
Grants	233,307	158,264	233,307	158,264
Rental income	10,500	10,500	10,500	10,500
Other income	9,349	147,165	9,349	149,165
Total	253,156	315,929	253,156	317,929



25. Financial income / (expenses)

Financial income / (expenses) are analyzed as follows:

	GROUP		COMPANY	
	01.01.2022 - 31.12.2022	01.01.2021 - 31.12.2021	01.01.2022 - 31.12.2022	01.01.2021 - 31.12.2021
Finance expenses				
Interest expense on bank borrowings	(27,140)	(25,008)	(27,140)	(25,008)
Interest expense on lease liabilities	(23,270)	(29,698)	(23,270)	(29,698)
Other finance expenses	(34,092)	(43,245)	(32,953)	(37,236)
Total finance expenses	(84,502)	(97,951)	(83,363)	(91,942)
Finance income				
Interest income	51	98	51	98
Total finance income	51	98	51	98
Total finance expenses - net	(84,451)	(97,853)	(83,312)	(91,844)

26. Payroll costs

Payroll cost in the accompanying financial statements is analysed as follows:

	GROUP		COMPANY	
	01.01.2022 - 31.12.2022	01.01.2021 - 31.12.2021	01.01.2022 - 31.12.2022	01.01.2021 - 31.12.2021
Wages and salaries	5,455,947	5,313,572	5,455,947	5,032,858
Social security costs	1,275,370	1,169,818	1,275,370	1,139,101
Costs of employee benefit plans	47,505	32,737	47,505	30,778
Other staff costs	203,656	173,870	203,656	168,791
Total	6,982,477	6,689,996	6,982,477	6,371,528

The number of employees for the Group and the Company on 31 December 2022, amounted to 215. On 31 December 2021, the respective number of employees was 192.



27. Income tax expense

The income tax charged to the Comprehensive income and Other comprehensive income is analysed as follows:

Amounts recognised in profit / (Loss)

		GROUP		COMPANY	
	Note	01.01.2022 - 31.12.2022	01.01.2021 - 31.12.2021	01.01.2022 - 31.12.2022	01.01.2021 - 31.12.2021
Current income tax Deferred tax - Effect due to	,,,,,,	369,943	-	369,943	-
change in the income tax rate		-	(21,237)	-	(21,237)
Deferred tax		(61,793)	(77,734)	(61,793)	(77,734)
Total	:	308,150	(98,971)	308,150	(98,971)

Amounts recognised in other comprehensive income

		GROUP		COMF	COMPANY	
	Note	01.01.2022 - 31.12.2022	01.01.2021 - 31.12.2021	01.01.2022 - 31.12.2022	01.01.2021 - 31.12.2021	
Deferred tax - Effect due to change in the income tax rate		-	(1,037)	-	(1,037)	
Deferred tax		527	6,976	527	6,976	
Total		527	5,939	527	5,939	

According to Law 4799/2021, the corporate income tax rate in Greece is 22% for fiscal years 2021 onwards.

Based on International Accounting Standard 12 "Income Taxes" deferred tax assets and liabilities are calculated, without discounting, at tax rates that are expected to apply at the period of realization, provided they are enacted or substantively enacted at the reporting date.

Tax Compliance certificate

From the financial year 2011 and onwards, Greek Société Anonyme and Limited Liability Companies that are required to prepare audited statutory financial statements are subject to the "Annual Tax Certificate" process as provided for by paragraph 5 of Article 82 of law 2238/1994 and article 65a of law 4174/2013. This "Annual Tax Certificate" is issued by the same statutory auditor or audit firm that issues the audit opinion on the statutory financial statements. Upon completion of the tax audit, the statutory auditor or audit firm issues to the entity a "Tax Compliance Report" which is subsequently submitted electronically to the Ministry of Finance, by the statutory auditor or audit firm. For the Company, which is subject to the "Annual Tax Certificate" process, the respective Tax Compliance Reports for the years 2011 to 2021 have been issued and submitted with no substantial adjustments with respect to the tax expense and corresponding tax provision as reflected in the respective annual financial statements. It is noted that based on the tax legislation in force (Circular POL 1006/2016), the companies that have obtained a tax audit certificate without any reservations for infringements of the tax law, are not exempt from tax audit. The right of the Greek State to audit and impose taxes and fines for the years until 2016 has been elapsed.

Tax liabilities for the years 2017-2021 are not considered to be final. Accordingly, a possible tax audit by the tax authorities may impose further taxes and fines, the amount of which is not expected to be material.

The tax compliance audit for the financial year 2022 is being performed by PricewaterhouseCoopers S.A. Upon completion of the tax compliance audit, management does not expect that significant additional tax liabilities will arise, in excess of those provided for and disclosed in the financial statements.



Unaudited tax years

The Company's subsidiaries have not been audited for the fiscal years shown as follows:

Company Name	Unaudited tax years / periods
Neurosoft Cyprus Ltd.	2021
Neurosoft Romania Srl.	23/6/2008 - today

In a future tax audit of the unaudited tax years by the tax authorities. it is possible that additional taxes and penalties may be charged to Neurosoft and its subsidiaries. The Group is raising provisions for any additional taxes that may result from future tax audits to the extent that the relevant liability is probable and may be reliably measured.

The reconciliation of income tax is the following:

	GRO	OUP	COMPANY	
	01.01.2022 - 31.12.2022	01.01.2021 - 31.12.2021	01.01.2022 - 31.12.2022	01.01.2021 - 31.12.2021
Accounting profit / (loss) before tax Tax calculated based on the tax rate	1,583,948	798,713	1,672,026	640,989
applicable in the parent's country of establishment	22%	22%	22%	22%
Tax calculated based on the tax rate applicable in the parent's country of establishment	348,469	175,717	367,846	141,018
Tax effect of non-tax-deductible expenses and non-taxable income	28,887	129,163	17,877	178,070
Use of tax losses from prior financial years Effect from different tax rates	(77,573)	(385,655)	(77,573)	(396,821)
applying in other countries where the Group operates	8,367	3,041	-	-
Tax effect due to change in tax rates	-	(21,237)		(21,237)
Tax	308,150	(98,971)	308,150	(98,971)

28. Earnings / Losses per share

Basic earnings/(losses) per share are computed by dividing the profit/(loss) for the year attributable to the shareholders of the parent by the weighted average number of ordinary shares outstanding during each year.

The following reflects the net profit and share data used in the basic and diluted earnings per share computations as at December 31, 2022 and 2021:

	GROUP		COMPANY	
	01.01.2022 -	01.01.2021 -	01.01.2022 -	01.01.2021 -
	31.12.2022	31.12.2021	31.12.2022	31.12.2021
Net profit attributable to the shareholders of the parent Total weighted average number of	1,275,798	897,684	1,363,876	739,959
ordinary shares Adjusted weighted average number of ordinary shares for diluted profit per	25,584,594	25,584,594	25,584,594	25,584,594
share	25,584,594	25,584,594	25,584,594	25,584,594
Profit per share - basic and diluted	0.0499	0.0351	0.0533	0.0289



Diluted earnings/(losses) per share are computed by dividing the profit/(loss) for the year attributable to shareholders of the parent by the weighted average number of ordinary shares outstanding during each year adjusted for the impact of share-based payments.

29. Related parties

Related parties have been identified based on the requirements of IAS 24 "Related Party Disclosures".

The Group includes all entities which Neurosoft controls, either directly or indirectly (See note 1). Transactions and balances between companies in the Group are eliminated on consolidation.

The Group's financial statements are included in the consolidated financial statements of OPAP S.A. under the full consolidation method. Therefore, all companies, included in the OPAP Group, are also considered related parties, as are entities within the Allwyn Group and KKCG Group, to which OPAP S.A. belongs.

a) Transactions with related parties

Related party transactions refer to the provision and purchase of services in the normal course of business. The aggregate amounts of sales and purchases from the beginning of the year with related parties under IAS 24, are as follows:

	GROUP		COMPANY	
	01.01.2022 - 31.12.2022	01.01.2021 - 31.12.2021	01.01.2022 - 31.12.2022	01.01.2021 - 31.12.2021
Sales of services				
OPAP S.A.	9,337,398	7,709,464	9,337,398	7,709,464
OPAP Sports LTD	16,175	17,568	-	-
Tora Wallet Single Member S.A	-	11,932	-	11,932
Tensorfin S.A.	-	-	-	117,996
OPAP Cyprus LTD	73,960	61,088	-	-
,	9,427,533	7,800,051	9,337,398	7,839,392
	GROUP		COMPANY	
	01.01.2022 -	01.01.2021 -	01.01.2022 -	01.01.2021 -
	31.12.2022	31.12.2021	31.12.2022	31.12.2021
Purchase of services				
Tensorfin S.A.	-	-	-	269,443
Metasan S.A.	21,944	111,592	21,944	111,592
	21,944	111,592	21,944	381,035

Board of Directors and Key Management

The compensation of the members of the Board of Directors and key management personnel for the Group and the Company amounted to €765,356 (2021: €915,551).

Further to the above we note:

- No loans or credit facilities have been granted to the members of the Board of Directors or to other executive members of the Group (including their families).
- Apart from the above remuneration no other transactions between the Company and the executives and Board members exists.
- All transactions mentioned above are carried out at arm's length.



b) Balances with related parties

The closing balances of receivables and liabilities at year end, which have resulted from transactions with related parties under IAS 24, are as follows:

	GRO	GROUP		COMPANY	
	31.12.2022	31,12,2021	31,12,2022	31.12.2021	
Trade receivables from related parties					
OPAP S.A.	1,644,348	1,788,220	1,644,348	1,788,220	
OPAP Cyprus LTD	3,560	30,106	-	-	
OPAP Sports LTD	360	1,535			
	1,648,268	1,819,861	1,644,348	1,788,220	
Other receivables from related parties - Loans granted to related parties					
Neurosoft Cyprus Ltd	_	_	125,230	125,230	
,	_	-	125,230	125,230	
Other receivables from related parties					
Neurosoft Cyprus Ltd	<u> </u>		45,027	45,027	
	-	-	45,027	45,027	
Provision for impairment			(170,257)	(170,257)	
Total other receivables from related parties	-	-			
	GRO	GROUP		COMPANY	
	31.12.2022	31.12.2021	31.12.2022	31.12.2021	
Trade payables to related parties					
OPAP S.A.	9,486	-	9,486	-	
Neurosoft Cyprus Ltd		-	-	3,000	
Metasan S.A.	10,223	10,495	10,223	10,495	
	19,709	10,495	19,709	13,495	

30. Audit fees

The auditors of the Company for the year 2022 and 2021 was the audit firm PRICEWATERHOUSECOOPERS S.A. The fees for auditing services and fees for the Tax Certificate for 2022 amount to €30,000 and €13,000 respectively and for 2021 amount to €26,000 and €12,000.

31. Contingencies

a) Legal cases

Third party claims against the Company

No legal proceedings have been initiated against the Company that are expected to have a significant effect on its financial position or the operations of the Company, and for this reason no provisions have been recognized.



NEUROSOFT S.A.

Annual Financial Statements for the year ended 31 December 2022 (All amounts in Euro, unless stated otherwise)

b) Guarantees

The Company has issued letters of guarantee to various beneficiaries to assure their liabilities. As at 31 December 2022 and 2021 issued letters of guarantee amounted to €1,346,729 and €988,048 respectively.

32. Subsequent events

There were no subsequent events that require adjustments to or disclosures in the financial statements as of 31 December 2022.

Athens, April 11, 2023

Chairman of the BoD Chief Executive Officer Head Accountant

Anastasia Verra Epameinondas Paschalidis Konstantinos Motsakos

Deloitte.

ECG License Class A' No. 105030
Deloitte Business Solutions S.A.
Accounting Office License No: 1297



NEUROSOFT S.A.

Annual Financial Statements for the year ended 31 December 2022 (All amounts in Euro, unless stated otherwise)

WEBSITE PLACE OF UPLOADING THE PARENT STATEMENTS, CONSOLIDATED FINANCIAL STATEMENTS AND THE FINANCIAL STATEMENTS OF SUBSIDIARIES

The annual separate and consolidated financial statements of the Company, the Auditor's report and the Reports of Management are registered on the internet at the URL www.neurosoft.gr

The financial statements of consolidated companies are registered on the internet at the URL www.neurosoft.gr.